


# PNUEMATIC CLUTCHES AND BRAKES Type FKT

2021.04



## **Drum Type** pneumatic clutches and brakes type FKT

Catalog Nº: FKT



### Contents

General characteristics

Element description

**FKT Element** 

Construction and characteristics

Components of the FKT Element

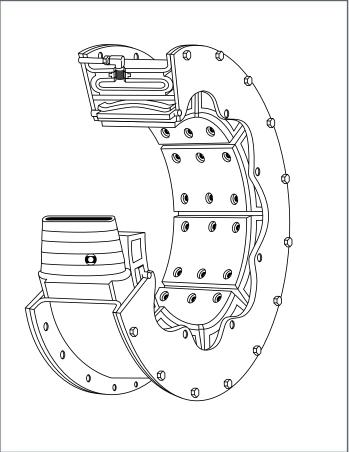
Technical and dimensional information

Brake and Clutch application

Technical and Dimensional Data







This element was specifically constructed and designed to withstand severe brake and clutch applications where large inertia loads and slippage that would normally result in a loss of torque and would significantly reduced operating life.

The design and construction of the FKT element is different from the FK and FM, due to the fact that the torque is transmitted by torque bars, and not by the sidewalls of the air tube. The tube is loose and contained within the housing which is formed by a rim and two side plates, which are replaceable. The torque bars are held in position by the side plates which cross through the cavities of the aluminum brake shoes. Pressurizing the air tube, forces the aluminum brake shoe to constrict around the cylindrical surface of the drum. The release springs in the torque bar cavities of the brake shoes retract the brake shoe when the actuating tube pressure has been released.

The elements capacity to transmit torque depends on the applied air pressure and the rotating velocity. The values indicated in the catalog are given at a pressure of 7,5 psi (5,2 bar) and zero r.p.m. The maximum recommended pressure is 12,5 psi (8,6 bar). The correction values of the pressure appear in the selection procedure section.

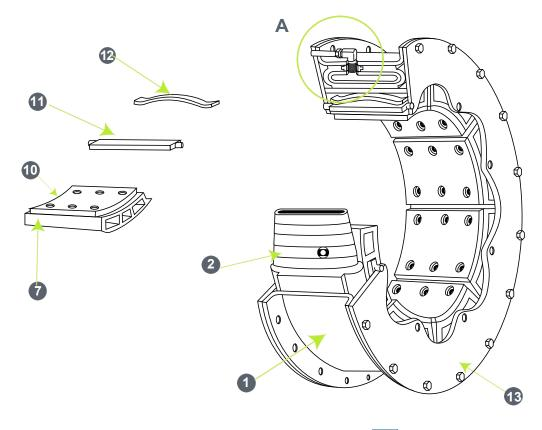
The FKT elements are available in 22 sizes and are identified by the drum diameter in inches on which they constrict and the drum width in inches of its friction blocks.

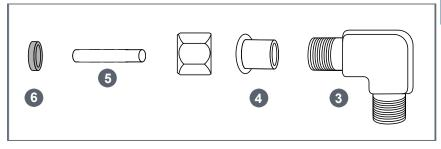
For a give diameter of drum, it is possible to have two different widths in inches of friction blocks. Therefore the elements are grouped in two series: narrow and wide.

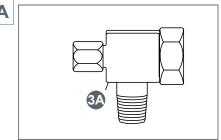
For example, the narrow series would be 20-FKT-600, and the wide series 20-FKT-1000, both working on a drum with a diameter 20". The narrow series has 6" wide, where as the wide series has 10", the smallest element of the FKT series works on a drum of 11.5" in diameter (292 mm), while the largest on drum with a diameter of 66" (1,676 mm). Two elements can be combined to form a dual element, having twice the torque capacity of a single element.

The FKT design offers the following additional features described in this last paragraph.







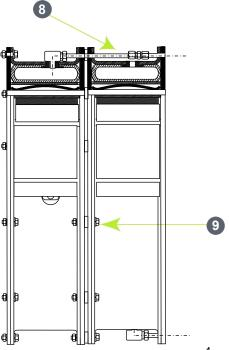


### **FKT** type

- 1 Rim
- 2 Tube
- 3 Elbow assembly
- 3A- Quick Release Valve Optional
- 4 Compression Ring
- 5 Air Connection Tube
- 6 Air Connection Gasket
- 7 Friction Shoe Assembly
- 8 Air Tube Group (dual mounted)9 Spacer Group (dual mounted)
- 10 Friction Lining & Fasteners
- 11 Torque Bar
- 12 Release Spring
- 13 Side Plate (2 Required)
- 10, 11, 12 Friction Shoe Assembly, Torque Bar and Spring Kit.

### NOTES:

The option of quick release valve is not applicable to 11.5-FKT-500.



### Single FKT - Narrow series Technical data

Size 11,5 to 42



		lb.in						inc	hes		
ENGI	LISH	@75 psi	rpm	psi/rpm²	lb-ft²	lb	in²	new	worn	in³	Inches
11.5FKT500	101002	27000	1800	23	43	96	166	0.32	0.16	70	11.41
14FKT500	101050	39200	1500	28	78	128	205	0.32	0.16	95	13.91
16FKT600	101102	65000	1400	29	115	151	283	0.32	0.16	120	15.91
20FKT600	101152	93000	1200	40	193	179	380	0.32	0.16	140	19.88
24FKT650	101202	135000	1050	49	369	246	466	0.44	0.16	200	23.88
28FKT650	101252	182000	1000	58	537	280	548	0.44	0.16	270	27.81
33FKT650	101300	255000	9000	74	1083	392	643	0.57	0.28	360	32.81
37FKT650	101350	320000	800	90	1400	433	720	0.57	0.28	400	36.81
42FKT650	101400	380000	800	95	1900	485	822	0.57	0.28	440	41.81
SIZE	Part number	M. Torque rating	Maximum speed	C. Centrifulgal loss	Wk² J	Weight mass	Friction area	lin	ction ing kness	Air tube cavity	Minimum drum diameter
11.5FKT500	101002	3050	1800	1.59	1.81	43	1071	8	4	1.15	290
14FKT500	101050	4430	1500	1.93	3.28	58	1322	8	4	1.56	353
16FKT600	101102	7346	1400	2.00	4.83	68	1825	8	4	1.97	404
20FKT600	101152	10511	1200	2.76	8.12	81	2451	8	4	2.30	505
24FKT650	101202	15258	1050	3.38	15.53	111	3006	11	4	3.28	607
28FKT650	101252	20570	1000	4.00	22.60	127	3535	11	4	4.43	706
33FKT650	101300	28821	900	5.11	45.59	178	4148	14.5	7	5.90	833
37FKT650	101350	36168	800	6.21	58.94	196	4645	14.5	7	6.56	935
42FKT650	101400	42949	800	6.56	83.77	220	5303	14.5	7	7.22	1062
s	1	N.m @5.2 bar	rpm	Bar/rpm²	Kg-m²	Kg	cm²	new Milim	worn neters	dm³	Milimeters

<sup>\*</sup> The data displayed in the catalog is current and subject to change without previous notice.

### NOTES:

- 1- Refers to basic part number only. When ordering, please indicate the number of air inlets and the type of connection.
- 2- Dynamic torque is indicated; the static torque is approximately 25% greater. The torque in each application depends upon the air pressure and the speed.
- 3- Tolerance by size:

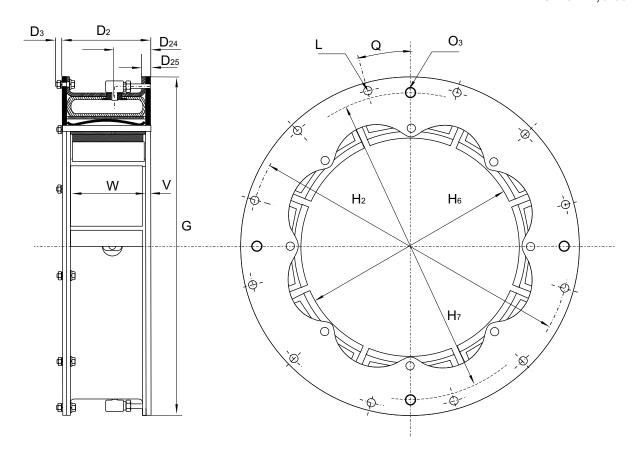
11,5 to 20 + 0,000/-0,005 ins. (+0,00/-0,13 mm). 24 to 28 + 0,000/-0,008 ins. (+0,00/-0,20 mm). 33 to 42 + 0,000/-0,010 ins. (+0,00/-0,25 mm).

- 4- Tolerance + 0,005/-0,000 ins. (+ 0,13/-0,00 mm).
- 5- NPT threads. Size: 11.5 available with 1 or 2 air inlets. The other sizes are available with 4 air inlets.
- 6- Maximum RPM depends on the operating conditions and vary according to each application. Consult our technical department for application that exceeds the indicated speeds.
- 7- With installed drum and worn brake shoes.





Size 11,5 to 42



ENGL	ISH	lb.in @75 psi								Dimens	ions i	n inche	S						
11.5FKT500	101002	27000	6.13	0.23	2.38	0.38	19.625	18.875	11.63	18.88	16	0.375	0.31	2	3/8-18	11.25	0.56	8	5.00
14FKT500	101050	39200	6.13	0.31	2.88	0.58	23.500	22.500	14.22	22.25	8	0.500	0.38	4	3/8-18	22.50	0.56	8	5.00
16FKT600	101102	65000	7.38	0.31	2.88	0.59	25.500	24.375	16.22	24.38	12	0.500	0.38	4	3/8-18	15.00	0.69	8	6.00
20FKT600	101152	93000	7.38	0.31	2.88	0.59	29.500	28.375	20.22	28.38	12	0.500	0.38	4	3/8-18	15.00	0.69	10	6.00
24FKT650	101202	135000	7.69	0.39	2.88	0.63	34.000	32.750	24.22	32.50	16	0.625	0.50	4	1/2-14	11.25	0.59	12	6.50
28FKT650	101252	182000	7.69	0.39	2.88	0.63	38.000	36.750	28.22	36.50	16	0.625	0.50	4	1/2-14	11.25	0.59	14	6.50
33FKT650	101300	255000	7.69	0.47	3.13	0.63	44.625	43.125	33.22	43.25	18	0.750	0.63	4	3/4-14	15.00	0.59	16	6.50
37FKT650	102350	320000	7.69	0.47	3.13	0.69	48.625	47.125	37.22	47.25	20	0.750	0.63	4	3/4-14	9.00	0.59	18	6.50
42FKT650	101400	380000	7.69	0.47	3.13	0.69	53.625	52.125	42.22	52.25	24	0.750	0.63	4	3/4-14	7.50	0.59	20	6.50
0.75	1	2					3				N°	Dia		N°	Size		v	N°	Width
SIZE	Part number	M. Tourque rating	D <sub>2</sub>	D <sub>3</sub>	D <sub>24</sub>	D <sub>25</sub>	G	H <sub>2</sub>	H <sub>6</sub>	Н,	N°	L 4 Dia	O <sub>3</sub>	N°	O <sub>4</sub> 5 Size	Q deg	v	N°	W Width
11.5FKT500	101002	3050	156	6	60	10	498.5	479.4	295	479	16	9.5	8	2	3/8-18	11.25	14	8	127
14FKT500	101050	4430	156	8	73	15	596.9	571.5	361	565	8	12.7	10	4	3/8-18	22.50	14	8	127
16FKT600	101102	7346	187	8	73	15	647.7	619.1	412	619	12	12.7	10	4	3/8-18	15.00	17	8	152
20FKT600	101152	10511	187	8	73	15	749.3	720.7	514	721	12	12.7	10	4	3/8-18	15.00	17	10	152
24FKT650	101202	15258	195	10	73	16	863.6	831.9	615	826	16	15.9	13	4	1/2-14	11.25	15	12	165
28FKT650	101252	20570	195	10	73	16	965.2	933.5	717	927	16	15.9	13	4	1/2-14	11.25	15	14	165
33FKT650	101300	28821	195	12	79	16	1133.5	1095.4	844	1099	18	19.1	16	4	3/4-14	15.00	15	16	165
37FKT650	101350	36168	195	12	79	17	1235.1	1197.0	945	1200	20	19.1	16	4	3/4-14	9.00	15	18	165
42FKT650	101400	42949	195	12	79	17	1362.1	1324.0	1072	1327	24	19.1	16	4	3/4-14	7.00	15	20	165
SI		N.m @ 5.2 bar							Di	imensio	ns in	milimet	ers						

<sup>\*</sup> The data displayed in the catalog is current and subject to change without previous notice.

### **Dual FKT - Narrow series** Technical data

Size 11,5 to 42



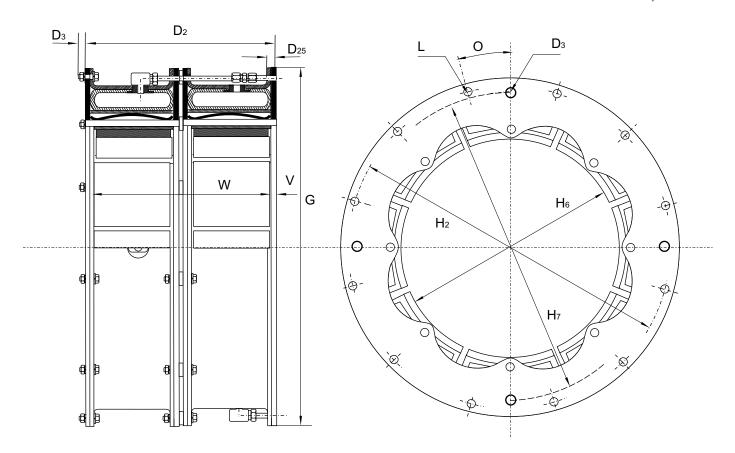
		lb.in						Inc	hes		
ENGL	ISH	@ 75 psi	rpm	psi-rpm <sup>2</sup>	lb-ft²	lb	pulg <sup>2</sup>	new	worn	in <sup>3</sup>	Inches
11.5FKT500	101006	54000	1800	23	86	197	332	0.32	0.16	140	11.41
14FKT500	101060	78400	1500	28	156	258	410	0.32	0.16	190	13.91
16FKT600	101109	130000	1400	29	230	307	566	0.32	0.16	240	15.91
20FKT600	101158	186000	1200	40	386	363	760	0.32	0.16	280	19.88
24FKT650	101208	270000	1050	49	738	497	932	0.44	0.16	400	23.88
28FKT650	101260	364000	1000	58	1074	565	1096	0.44	0.16	540	27.81
33FKT650	101303	510000	900	74	2166	784	1286	0.57	0.28	720	32.81
37FKT650	101358	640000	800	90	2800	871	4110	0.57	0.28	800	36.81
42FKT650	101402	760000	800	95	3980	980	1644	0.57	0.28	880	41.81
SIZE	Part number	M. Tourque rating	6 Maximum speed	C. Centrifugal loss	Wk² J	Weight mass	Friction area	lin	tion ing ness	Air tube cavity	Minimum drum diameter
11.5FKT500	101006	6100	1800	1.59	3.62	89	2141	8	4	2.30	290
14FKT500	101060	8860	1500	1.93	6.57	117	2645	8	4	3.12	353
16FKT600	101109	14690	1400	2.00	9.68	139	3651	8	4	3.94	404
20FKT600	101158	21020	1200	2.76	16.25	164	4903	8	4	4.59	505
24FKT650	101208	30516	1050	3.38	31.07	225	6013	11	4	6.56	607
28FKT650	101260	41141	1000	4.00	45.22	256	7071	11	4	8.86	706
33FKT650	101303	57642	9000	5.11	91.19	355	8296	14.5	7	11.8	833
37FKT650	101358	72336	800	6.21	117.8	395	9290	14.5	7	13.1	935
42FKT650	101402	85900	800	6.56	167.5	444	10606	14.5	7	14.4	1062
S	ľ	N.m @ 5.2 bar	rmp	Bar/rmp²	Kg-m²	Kg	cm²	new Milim	worn leters	dm³	Milimeters

<sup>\*</sup> The data displayed in the catalog is current and subject to change without previous notice.

- 1- Refers to basic part number only. When ordering, please indicate the number of air inlets and the type of connection.
- 2- Dynamic torque is indicated; the static torque is approximately 25% greater. The torque in each application depends upon the air pressure and the speed.
- 3- Tolerance by size:
  - 11,5 to 20 + 0,000/-0,005 ins. (+0,00/-0,13 mm).
  - 24 to 28 + 0,000/-0,008 ins. (+0,00/-0,20 mm).
  - 33 to 42 + 0,000/-0,010 ins. (+0,00/-0,25 mm).
- 4- Tolerance + 0,005/-0,000 ins. (+ 0,13/-0,00 mm).
- 5- NPT threads. Size: 11.5 available with 1 or 2 air inlets. The other sizes are available with 2 or 4 air inlets.
- 6- Maximum RPM depends on the operating conditions and vary according to each application. Consult our technical department for application that exceeds the indicated speeds.



Size 11,5 to 42



ENGL	ISH	lb.in @ 75 psi						Di	mensior	ns in ir	ches						
11.5FKT500	101006	54000	12.75	0.23	0.56	19.625	18.875	11.63	18.88	16	0.375	2	0.31	11.25	0.56	16	11.63
14FKT500	101060	78400	12.69	0.31	0.56	23.500	22.500	14.22	22.25	8	0.500	4	0.38	22.50	0.56	16	11.57
16FKT600	101109	130000	15.19	0.31	0.56	25.500	24.375	16.22	24.38	12	0.500	4	0.38	15.00	0.69	16	13.81
20FKT600	101158	186000	15.19	0.31	0.56	29.500	28.375	20.22	28.38	12	0.500	4	0.38	15.00	0.69	20	13.81
24FKT650	101208	270000	15.94	0.39	0.63	34.000	32.750	24.22	32.50	16	0.625	4	0.50	11.25	0.59	24	14.75
28FKT650	101260	364000	15.94	0.39	0.63	38.000	36.750	28.22	36.50	16	0.625	4	0.50	11.25	0.59	28	14.75
33FKT650	101303	510000	15.94	0.47	0.69	44.625	43.125	33.22	43.25	18	0,750	4	0.63	15.00	0.59	32	14.75
37FKT650	101358	640000	15.94	0.47	0.69	48.625	47.125	37.22	47.25	20	0.750	4	0.63	9.00	0.59	36	14.75
42FKT650	101402	760000	15.94	0.47	0.69	53.625	52.125	42.22	52.25	24	0.750	4	0.63	7.50	0.59	40	14.75
0.75	1	2	1			3				N°	Dia	N°	Size			Nº	Width
SIZE	Part number	M. Tourque rating	D <sub>2</sub>	D <sub>3</sub>	D <sub>24</sub>	G -	H <sub>2</sub>	H <sub>6</sub>	H <sub>7</sub>	Nº	L 4	N°	O <sub>3</sub> 5	Q dea	V	Nº	O <sub>3</sub> Width
11.5FKT500	101006	6100	324	6	14	498.5	479.4	295	479	16	Dia 9.5	2	Size 8	11.25	14	16	295
14FKT500	101060	8860	322	8	14	596.9	571.5	361	565	8	12.7	4	10	22.50	14	16	294
16FKT600	101109	14690	386	8	14	647.7	619.1	412	619	12	12.7	4	10	15.00	17	16	351
20FKT600	101158	21020	386	8	14	749.3	720.7	514	721	12	12.7	4	10	15.00	17	20	351
24FKT650	101208	30516	405	10	16	863.6	831.9	615	826	16	15.9	4	13	11.25	15	24	375
28FKT650	101260	41141	405	10	16	965.2	933.5	717	927	16	15.9	4	13	11.25	15	28	375
33FKT650	101303	57642	405	12	18	1133.5	1095.4	844	1099	18	19.1	4	16	15.00	15	32	375
37FKT650	101358	72336	405	12	18	1235.1	1197.0	945	1200	20	19.1	4	16	9.00	15	36	375
42FKT650	101402	85900	405	12	18	1362.1	1324.0	1072	1327	24	19.1	4	16	7.00	15	40	375
SI		N.m @ 5.2 bar	7					Dim	ensions	in mili	meters		ACC S				

<sup>\*</sup> The data displayed in the catalog is current and subject to change without previous notice.

### Single FKT - Wide series Technical data

Size 14 to 66



	weekless.	lb.in		Jeen 2000	2000 000000	100	10 1-2760	Inc	hes		20.00 - 120
ENGL	ISH	@75 psi	rpm	psi/rpm²	lb-ft²	lb	in²	new	worn	in³	Inches
14FKT1000	102030	85000	1800	22	127	213	350	0.32	0.16	185	13.91
16FKT1000	102000	114000	1400	27	212	240	470	0.32	0.16	255	15.91
20FKT1000	102050	161000	1300	37	309	282	635	0.32	0.16	310	19.87
24FKT1000	102100	219000	1250	46	552	378	720	0.44	0.16	465	23.87
28FKT1000	102150	296000	1100	55	826	431	840	0.44	0.16	530	27.81
32FKT1000	102200	415000	1050	63	1570	624	960	0.57	0.38	600	31.81
38FKT1200	102250	680000	740	82	2330	684	1360	0.57	0.38	755	37.81
42FKT1200	102300	819000	760	86	3670	895	1500	0.57	0.38	850	41.75
46FKT1200	102350	950000	600	108	4830	980	1410	0.68	0.38	1205	45.75
52FKT1200	102400	1215000	550	127	7285	1192	1590	0.68	0.38	1510	51.75
51FKT1600	102450	1610000	550	125	10580	1934	2380	0.66	0.30	2000	50.75
60FKT1600	102500	2183000	520	145	20532	2450	2800	0.66	0.30	2350	59.75
66FKT1600	102550	2800000	480	186	24850	2630	3080	0.66	0.30	1960	65.75
SIZE	Part number	M. Tourqe rating	Maximum speed	C. Centrifugal loss	Wk² J	Weight mass	Friction area		ction hickness	Air 7 tube cavity	Minimum drum diameter
14FKT1000	102030	9607	1800	1.52	5.33	96	2258	8	4	3.03	35
16FKT1000	102000	12884	1400	1.86	8.93	109	3032	8	4	4.18	404
20FKT1000	102050	18197	1300	2.55	13.01	128	4096	8	4	5.08	505
24FKT1000	102100	24752	1250	3.17	23.24	171	4645	11	4	7.63	606
28FKT1000	102150	33455	1100	3.80	34.77	195	5419	11	4	8.69	706
32FKT1000	102200	46905	1050	4.35	66.10	283	6193	14	10	9.84	808
38FKT1200	102250	76857	740	5.66	98.09	310	8774	14	10	12.4	960
42FKT1200	102300	92567	670	5.93	154.5	406	9677	14	10	13.9	1060
46FKT1200	102350	107373	600	7.45	203.3	444	10580	17	10	19.8	1162
52FKT1200	102400	137325	550	8.76	306.7	540	10258	17	10	24.8	1314
51FKT1600	102450	181970	550	8.63	445.4	877	15354	17	8	32.8	1289
60FKT1600	102500	246733	520	10.01	864.4	1111	18064	17	8	38.5	1518
66FKT1600	102550	316470	480	12.83	1046.1	1193	19870	17	8	32.1	1670
SI		N.m @ 5.2 bar	rmp	Bar/rmp²	Kg-m²	Kg	cm²	new Milin	worn neters	dm³	Milimeters

<sup>\*</sup> The data displayed in the catalog is current and subject to change without previous notice.

### NOTES:

- 1- Refers to basic part number only. When ordering, please indicate the number of air inlets and the type of connection.
- 2- Dynamic torque is indicated; the static torque is approximately 25% greater. The torque in each application depends upon the air pressure and the speed.
- 3- Tolerance by size:

14 to 20 + 0,000/-0,005 ins. (+0,00/-0,13 mm). 24 to 28 + 0,000/-0,008 ins. (+0,00/-0,20 mm).

32 to 60 + 0,000/-0,010 ins. (+0,00/-0,25 mm).

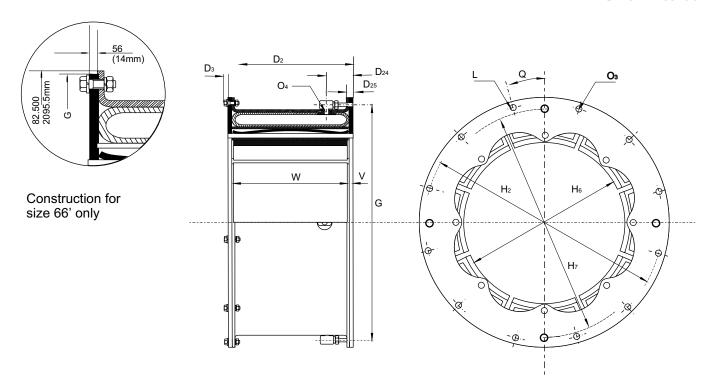
66 + 0,000/-0,005 ins. (+0,00/-0,13 mm).

- 4- Tolerance + 0,005/-0,000 ins. (+ 0,13/-0,00 mm).
- 5- NPT threads.
- 6- Maximum RPM depends on the operating conditions and vary according to each application. Consult our technical department for application that exceeds the indicated speeds.
- 7- With installed drum and worn brake shoes.



### Single FKT - Wide series Dimensional data

Size 14 to 66



ENGL	ISH	lb.in @ 75 psi							D	imensio	ns in	inches							
14FKT1000	102030	85000	11.56	0.31	2.88	0.63	23.500	22.500	14.22	22.25	8	0.500	0.38	4	3/8-18	22.50	0.78	8	10
16FKT1000	102000	114000	11.56	0.31	2.88	0.63	25.500	24.375	16.22	24.38	12	0.500	0.38	4	3/8-18	15.00	0.78	8	10
20FKT1000	102050	161000	11.56	0.31	2.88	0.63	29.500	28.375	20.22	28.38	12	0.500	0.38	4	3/8-18	15.00	0.78	8	10
24FKT1000	102100	219000	11.56	0.39	2.88	0.63	34.000	32.750	24.22	32.50	16	0.625	0.50	4	1/2-14	11.25	0.78	10	10
28FKT1000	102150	296000	11.56	0.39	2.88	0.63	38.000	36.750	28.22	36.50	16	0.625	0.50	4	1/2-14	11.25	0.78	10	10
32FKT1000	102200	415000	11.63	0.39	2.88	0.63	44.875	42.625	32.22	42.13	24	0.625	0.50	4	1/2-14	7.50	0.81	12	10
38FKT1200	102250	680000	13.75	0.47	3.13	0.69	49.375	47.875	38.22	48.00	20	0.750	0.63	4	3/4-14	9.00	0.88	12	12
42FKT1200	102300	819000	13.75	0.47	3.13	0.66	53.625	52.125	42.22	52.25	24	0.750	0.63	4	3/4-14	7.50	0.88	14	12
46FKT1200	102350	950000	13.75	0.55	4.88	0.78	60.250	58.500	46.25	57.50	24	0.875	0.63	4	3/4-14	7.50	0.88	16	12
52FKT1200	102400	1215000	14.25	0.55	7.13	1.03	67.000	65.500	52.25	65.00	32	0.875	0.88	4	1-11 1/2	5.63	1.13	18	12
51FKT1600	102450	1610000	18.25	0.55	9.13	1.13	67.000	65.500	51.25	65.00	32	0.875	0.88	4	1-11 1/2	5.63	1.13	18	16
60FKT1600	102500	2183000	18.50	0.61	9.25	1.38	77.000	75.000	60.43	74.25	36	1.000	0.88	4	1-11 1/2	5.00	1.25	20	16
66FKT1600	102550	2800000	18.50	0.78	9.25	1.38	82.123	79.625	60.22	78.38	40	1.312	0.88	4	1-11 1/2	5.00	1.25	22	16
SIZE	David	2	,	,	_	,	3 G				N°	Día	0	N°	Size	0	v	N°	Width
SIZE	Part number	M. Tourque rating	D <sub>2</sub>	D <sub>3</sub>	D <sub>24</sub>	D <sub>25</sub>	G	H <sub>2</sub>	H <sub>6</sub>	H <sub>7</sub>		L 4	O <sub>3</sub>		0, 5	Q ángulo	v		W
4.451/54000			201	_	70	40	500.0	574.5	004	505	N°	Día	40	Nº	Size		- 00	N°	Width
14FKT1000	102030	8607	294	8	73	16	596.9	571.5	361	565	8	12.7	10	4	3/8-18	22.50	20	8	254
16FKT1000	102000	12884	294	8	73	16	647.7	619.1	412	619 721	12	12.7	10	4	3/8-18	15.00	20	8	254 254
20FKT1000 24FKT1000	102050	18197 24752	294	8	73 73	16 16	749.3 863.6	720.7	514		12	12.7	10	4	3/8-18	15.00 11.25	20	8	254
28FKT1000	102100	33455	294	10	73	16	965.2	831.9 933.5	615 717	826 927	16	15.9	13	4	1/2-14	11.25	20	10	254
32FKT1000	102150	46905	295	10	73	16	1114.4	1082.7	818	1070	24	15.9	13	4		7.50	21	12	254
32FKT1000	102200	76857	349	12	79	18	1254.1	1216.0	971	1219	20	19.1	16	4	3/4-14	9.00	22	12	305
42FKT1200	102250	92567	349	12	79	17	1362.1	1324.0	1072	1327	24	19.1	16	4	3/4-14	7.50	22	14	305
42FKT1200	102300	107373	349	14	124	20	1530.4	1485.9	1175	1461	24	22.2	16	4	3/4-14	7.50	22	16	305
52FKT1200	102350	137325	362	14	181	26	1701.8	1663.7	1327	1651	32	22.2	22	4	1-11 1/2	5.63	29	18	305
51FKT1600	102450	181970	464	14	232	29	1701.8	1663.7	1302	1651	32	22.2	22	4	1-11 1/2	5.63	29	18	406
60FKT1600	102430	246733	470	15	235	35	1955.8	1905.0	1535	1886	36	25.4	22	4	1-11 1/2	5.00	32	20	406
66FKT1600	102550	316470	470	20	235	35	2085.9	2022.5	1535	1991	40	33.3	22	4	1-11 1/2	5.00	32	22	406
SI		N.m @ 5.2 bar	4,70	20	230	50	2030.0	EGEE.O	1000	1000	43 5	ilimeter				5.50	J.		450

<sup>\*</sup> The data displayed in the catalog is current and subject to change without previous notice.

### **Dual FKT - Wide series** Technical data

Size 16 to 66



		lb.in	5500054					Inch	nes		
ENGL	.ISH	@ 75 psi	rpm	psi/rpm <sup>2</sup>	lb-ft²	lb	in²	new	worn	in³	Inches
16FKT1000	102008	228000	1400	27	380	430	940	0.32	0.16	510	15.91
20FKT1000	102058	322000	1300	37	618	568	1270	032	0.16	620	19.87
24FKT1000	102101	438000	1250	46	1104	756	1440	0.44	0.16	930	23.87
28FKT1000	102158	592000	1100	55	1652	862	1680	0.44	0.16	1060	27.81
32FKT1000	102208	830000	1050	63	3140	1248	1920	0.57	0.38	1200	31.81
38FKT1200	102258	1360000	740	82	4660	1368	2720	0.57	0.38	1510	37.81
42FKT1200	102308	1638000	670	86	7340	1790	3000	0.57	0.38	1700	41.75
46FKT1200	102358	1900000	600	108	9660	1960	3280	0.68	0.38	2410	45.75
52FKT1200	102408	2430000	550	127	14570	2384	3180	0.68	0.38	3020	51.75
51FKT1600	102458	3220000	550	125	21160	3868	4760	0.66	0.30	4000	50.75
60FKT1600	102508	4366000	520	145	41064	4900	5600	0.66	0.30	4700	59.75
66FKT1600	102558	5600000	480	186	49700	5260	6160	0.66	0.30	3920	65.75
-	1	2	6	C.	20.0000000		lean constant to	Frict		7	Minimum
SIZE	Part	M. Torque	Maximum	Centrifugal	Wk²	Weight	Friction	lini	100 may 1	Air tube	drum
4051/74000	number	rating	speed	loss	J	mass	area	thick		cavity	diameter
16FKT1000	102008	25800	1400	1.86	16.00	195	6064	8	4	8.36	404
20FKT1000	102058	36400	1300	2.55	26.02	257	8193	8	4	10.2	505
24FKT1000	102101	49500	1250	3.17	46.48	342	9290	11	4	15.3	606
28FKT1000	102158	66900	1100	3.80	69.55	391	10838	11	4	17.4	706
32FKT1000	102208	93800	1050	4.35	132.1	566	12387	14	10	19.7	808
38FKT1200	102258	154000	740	5.66	196.1	620	17548	14	10	24.8	960
42FKT1200	102308	185000	670	5.93	309.0	811	19354	14	10	27.9	1060
46FKT1200	102358	215000	600	7.45	406.6	889	21161	17	10	39.5	1162
52FKT1200	102408	275000	550	8.76	613.4	1081	20516	17	10	49.5	1314
51FKT1600	102458	364000	550	8.63	890.8	1754	30709	17	8	65.6	1289
60FKT1600	102508	493000	520	10.01	1728	2222	36128	17	8	77.1	1518
66FKT1600	102558	633000	480	12.83	2092	2385	39741	17	8	64.3	1670
		N.m						new	worn		
SI		@ 5.2 bar	rpm	Bar/rpm <sup>2</sup>	Kg-m <sup>2</sup>	Kg	cm²	Milim	eters	dm³	Milimeters

<sup>\*</sup> The data displayed in the catalog is current and subject to change without previous notice.

### NOTES:

- 1- Refers to basic part number only. When ordering, please indicate the number of air inlets and the type of connection.
- 2- Dynamic torque is indicated; the static torque is approximately 25% greater. The torque in each application depends upon the air pressure and the speed.
- 3- Tolerance by size:

16 to 20 + 0,000/-0,005 ins. (+0,00/-0,13 mm).

24 to 28 + 0,000/-0,008 ins. (+0,00/-0,20 mm).

32 to 60 + 0,000/-0,010 ins. (+0,00/-0,25 mm).

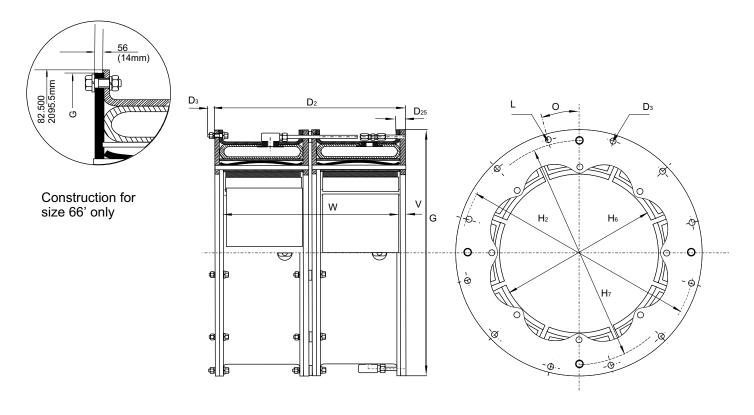
66 + 0.000/-0.005 ins. (+0.00/-0.13 mm).

- 4- Tolerance + 0,005/-0,000 ins. (+ 0,13/-0,000 mm).
- 5- All sizes are available with 2 or 4 air inlets.
- 6- Maximum RPM depends on the operating conditions and vary according to each application. Consult our technical department for application that exceeds the indicated speeds.
- 7- With installed drum and worn brake shoes.









ENGL	ISH	lb.in @ 75 psi					10	D	imensio	ns in	inches				×		
16FKT1000	102008	228000	23.69	0.31	0.63	25.500	24.375	16.22	24.38	12	0.500	4	0.38	15.00	0.78	16	22.13
20FKT1000	102058	322000	23.69	0.31	0.63	29.500	28.375	20.22	28.38	12	0.500	4	0.38	15.00	0.78	16	22.13
24FKT1000	102101	438000	23.69	0.39	0.63	34.000	32.750	24.22	32.50	16	0.625	4	0.50	11.25	0.78	20	22.13
28FKT1000	102158	592000	23.69	0.39	0.63	38.000	36.750	28.22	36.50	16	0.625	4	0.50	11.25	0.78	20	22.13
32FKT1000	102208	830000	23.81	0.39	0.63	43.875	42.625	32.22	42.13	24	0.625	4	0.50	7.50	0.81	24	23.19
38FKT1200	102258	1360000	28.06	0.47	0.66	49.375	47.875	38.22	48.00	20	0.750	4	0.63	9.00	0.88	24	26.31
42FKT1200	102308	1638000	28.06	0.47	0.66	53.625	52.125	42.22	52.25	24	0.750	4	0.63	7.50	0.88	28	26.31
46FKT1200	102358	1900000	28.06	0.55	0.75	60.250	58.500	46.25	57.50	24	0.875	4	0.63	7.50	0.88	32	26.31
52FKT1200	102408	2430000	29.06	0.55	1.13	67.000	65.500	52.25	65.00	32	0.875	4	0.88	5.63	1.13	36	26.81
51FKT1600	102458	3220000	37.06	0.55	1.13	67.000	65.500	51.25	65.00	32	0.875	4	0.88	5.63	1.13	36	34.81
60FKT1600	102508	4366000	37.56	0.61	1.38	77.000	75.000	60.43	74.25	36	1.000	4	0.88	5.00	1.25	40	35.06
66FKT1600	102558	5600000	37.00	0.78	1.13	82.123	79.625	66.22	78.38	40	1.312	4	0.88	4.50	1.25	44	34.50
2000	1	2	355	55	- 20	3	27	5-20	780	N°	Día	N°	Size	350	100	N°	Width
SIZE	Part	M. Tourque	D <sub>2</sub>	D <sub>3</sub>	D <sub>25</sub>	G ¯	H <sub>2</sub>	H <sub>6</sub>	H <sub>7</sub>		L 4		O <sub>3</sub> 5	Q	V		W
	number	rating								N°	Día	N°	Size	ángulo		Nº	Width
16FKT1000	102008	25800	602	8	16	647.7	619.1	412	619	12	12.7	4	10	15.00	20	16	562
20FKT1000	102058	36400	602	8	16	749.3	720.7	514	721	12	12.7	4	10	15.00	20	16	562
24FKT1000	102101	49500	602	10	16	863.6	831.9	615	826	16	15.9	4	13	11.25	20	20	562
28FKT1000	102158	66900	602	10	16	965.2	933.5	717	927	16	15.9	4	13	11.25	20	20	562
32FKT1000	102208	93800	605	10	16	1114.4	1082.7	818	1070	24	15.9	4	13	7.50	21	24	589
38FKT1200	102258	154000	713	12	17	1254.1	1216.0	971	1219	20	19.1	4	16	9.00	22	24	668
42FKT1200	102308	185000	713	12	17	1362.1	1324.0	1072	1327	24	19.1	4	16	7.50	22	28	668
46FKT1200	102358	215000	713	14	19	1530.4	1485.9	1175	1461	24	22.2	4	16	7.50	22	32	668
52FKT1200	102408	275000	738	14	29	1701.8	1663.7	1327	1651	32	22.2	4	22	5.63	29	36	681
51FKT1600	102458	364000	941	14	29	1701.8	1663.7	1302	1651	32	22.2	4	22	5.63	29	36	884
60FKT1600	102500	493000	954	15	35	1955.8	1905.0	1535	1886	36	25.4	4	22	5.00	32	40	891
66FKT1600	102558	633000	940	20	29	2085.9	2022.5	1682	1991	40	33.3	4	22	4.50	32	44	876
SI		N.m @ 5.2 bar						Dim	ension	s in m	ilimeter	s					

<sup>\*</sup> The data displayed in the catalog is current and subject to change without previous notice.

### **FKT Clutch application**

### Ventilated adapter arrangement - Technical data Narrow series 11,5 to 42



ENGLISH	lb	lb-ft²								
11.5FKT500	96	43	28	13	54	4	46	9	35	2
14FKT500	128	78	38	26	82	8	66	19	65	4
16FKT600	151	115	48	40	99	14	94	35	62	4
20FKT600	179	193	56	63	147	34	139	78	95	9
24FKT650	246	369	74	110	192	56	178	148	124	19
28FKT650	280	537	81	157	250	106	231	269	240	59
33FKT650	392	1083	96	255	374	214	312	486	347	93
37FKT650	433	1400	121	381	434	294	340	691	398	159
42FKT650	485	1990	143	575	633	536	424	1100	545	243
	Weight	Wk²								
SIZE	Elei	ment	Ada	pter	Adapt	er hub	Dri	um	Drun	n hub
	Mass	J								
11.5FKT500	43	1.81	13	0.55	24	0.17	21	0.38	16	0.08
14FKt500	58	3.28	17	1.09	37	0.34	30	0.80	29	0.17
16FKT500	68	4.84	22	1.68	45	0.59	43	1.47	28	0.17
20FKT600	81	8.12	25	2.65	67	1.43	63	3.28	43	0.38
24FKT650	111	15.53	34	4.63	87	2.35	81	6.23	56	0.80
28FKT650	127	22.60	37	6.61	113	4.46	105	11.32	109	2.48
33FKT650	178	45.59	44	10.73	169	9.00	141	20.46	157	3.91
37FKT650	196	58.94	55	16.04	197	12.37	154	29.09	180	6.69
42FKT650	220	83.77	65	24.20	287	22.56	192	46.31	247	10.23
SI	Kg	Kg-m²								

0.77			Part number		
SIZE	Element 7	Adapter	Adapter hub	Drum	Drum hub
11.5FKT500	101002	216901	216632	216032	216330
14FKT500	101050	216902	216642	216042	216340
16FKT600	101102	216903	216652	216052	216350
20FKT600	101152	216904	216662	216062	216360
24FKT650	101202	216905	216672	216072	216370
28FKT650	101252	216906	216682	216082	216380
33FKT650	101300	216907	216692	216092	216390
37FKT650	101350	216908	216702	216102	216400
42FKT650	101400	216909	216712	216112	216410

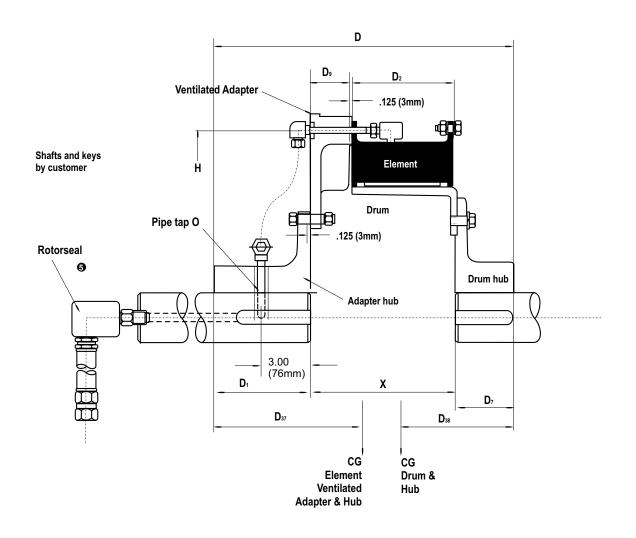
<sup>\*</sup> The data displayed in the catalog is current and subject to change without previous notice.

- 1- Request by part number. Rotorseal and hose are not included.
- 2- The torque indicated is dynamic; the static torque is approximately 25% greater. The torque in each application depends upon the air pressure and the speed.
- 3- Weight referred to minimum Ø of shaft. Rotorseal and hose are not included.
- 4- NPT thread
- 5- Refer to Rotorseal section of technical catalog for assembly and dimensional information
- 6- Weight referred to minimum Ø of shaft
- 7- Refers only to the basic part number.
  When ordering please specify number of inlets and type of connections.



### Ventilated adapter arrangement - Dimensional data

Narrow series 11,5 to 42



ENGL	SH	lb.in @ 75 psi		lb 3					)imens	ions ir	inche	s	2 0			20	N°	Size	
11.5FKT500	216201	27000	B2	259	2.50	4.13	2.50	4.13	2.50	4.13	19.38	5.00	2.75	7.6	5.5	20.38	2	1/4-18	9.38
14FKT500	216202	39200	B2	379	2.75	5.00	2.75	5.00	2.75	5.00	20.88	5.75	2.75	8.2	5.8	24.63	2	3/8-18	9.38
16FKT600	216203	65000	B2	454	3.25	5.00	3.25	5.00	3.25	5.00	22.13	5.75	2.75	8.4	6.5	26.63	2	3/8-18	10.63
20FKT600	216204	93000	C2	616	3.75	5.50	3.75	5.50	3.75	5.50	23.63	6.50	2.75	8.9	7.0	30.63	2	3/8-18	10.63
24FKT650	216205	135000	C2	814	4.25	6.00	4.25	6.00	4.25	6.00	24.13	6.50	2.75	9.0	7.2	35.13	2	3/8-18	11.13
28FKT650	216206	182000	C2	1082	4.75	6.00	4.75	6.00	4.75	8.00	27.13	8.00	2.75	10.2	7.9	39.13	2	3/8-18	11.13
33FKT650	216207	255000	D2	1521	5.25	7.00	5.25	7.00	5.25	9.50	29.13	9.00	2.75	11.0	8.3	45.88	2	1/2-14	11.13
37FKT650	216208	320000	D2	1726	5.50	7.00	5.50	7.00	5.50	9.50	29.13	9.00	2.75	11.0	8.4	49.88	2	1/2-14	11.13
42FKT650	216209	380000	D2	2230	6.00	8.25	6.00	8.25	6.00	10.50	31.13	10.00	2.75	11.2	9.0	54.88	2	1/2-14	11.13
SIZE	Part 1	M. Torque	Rotoseal	Weight	min	max	min	max			,	16				8.0		4	
SIZE	number	rating	size	Mass	Adap.	hub bore max	Drum	hub bore max	D	D,	D <sub>2</sub>	D <sub>7</sub>	D <sub>9</sub>	<b>D</b> <sub>37</sub>	D <sub>38</sub>	Н		0	Х
11.5FKT500	216201	3050	B2	117	64	105	64	105	492	127	156	127	70	193	140	518	2	1/4-18	238
14FKT500	216202	4430	B2	172	70	127	70	127	530	146	156	146	70	208	174	626	2	3/8-18	238
16FKT600	216203	7346	B2	206	83	127	83	127	562	146	187	146	70	213	165	676	2	3/8-18	270
20FKT600	216204	10511	D2	279	95	140	95	140	600	165	187	165	70	226	178	776	2	3/8-18	270
24FKT650	216205	15258	C2	369	108	152	108	152	613	165	195	165	70	229	183	892	2	3/8-18	283
28FKT650	216206	20570	C2	490	121	152	121	203	689	203	195	203	70	259	201	994	2	3/8-18	283
33FKT650	216207	28821	D2	689	133	178	133	241	740	229	195	229	70	279	211	1165	2	1/2-14	283
37FKT650	216208	36168	D2	782	140	178	140	241	740	229	195	229	70	279	213	1267	2	1/2-14	283
42FKT650	216209	42949	D2	1011	152	210	152	267	791	254	195	254	70	284	229	1394	2	1/2-14	283
SI		N.m @ 5.2 bar		<sub>lb</sub> 3	70         127         70         127         530         146         156         146         70         208         174         626           83         127         83         127         562         146         187         146         70         213         165         676           95         140         95         140         600         165         187         165         70         226         178         776           108         152         108         152         613         165         195         165         70         229         183         892           121         152         121         203         689         203         195         203         70         259         201         994           133         178         133         241         740         229         195         229         70         279         211         1165           140         178         140         241         740         229         195         229         70         279         213         1267           152         210         152         267         791         254         195							N°	Size						

<sup>\*</sup> The data displayed in the catalog is current and subject to change without previous notice.

### **FKT Clutch application**

### Ventilated adapter arrangement - Technical data

### **Dual Narrow series 11,5 to 42**



ENGLISH	lb	lb-ft²								
11.5FKT500	197	86	73	35	64	4	83	16	43	2
14FKT500	258	156	103	70	74	8	139	40	60	4
16FKT600	307	230	130	108	108	15	175	66	82	6
20FKT600	363	386	146	167	166	34	234	138	124	13
24FKT650	497	738	194	297	250	68	293	258	215	42
28FKT650	565	1074	219	424	324	119	348	472	292	85
33FKT650	784	2166	259	686	532	342	507	827	395	123
37FKT650	871	2800	321	1026	595	360	553	1172	528	240
42FKT650	980	3980	378	1550	769	608	662	1809	647	413
	Weight	Wk²								
SIZE	Eler	ment	Ada	pter	Adapt	er hub	Dr	um	Drun	n hub
	Mass	J								
11.5FKT500	89	3.62	33	21.47	29	0.17	38	0.67	19	0.08
14FKt500	117	6.56	47	2.94	34	0.33	63	1.68	27	0.17
16FKT500	139	9.68	59	4.54	49	0.63	79	2.77	37	0.25
20FKT600	164	16.25	66	7.03	75	1.43	106	5.81	56	0.55
24FKT650	225	31.07	88	12.50	113	2.86	133	10.86	97	1.77
28FKT650	256	45.21	99	17.85	147	5.00	158	19.87	132	3.58
33FKT650	355	91.18	117	28.88	241	14.36	230	34.81	179	5.17
37FKT650	395	117.8	145	43.19	270	15.12	251	49.34	239	10.10
42FKT650	444	167.5	171	65.25	348	25.54	300	76.15	293	17.38
SI	Kg	Kg-m²								

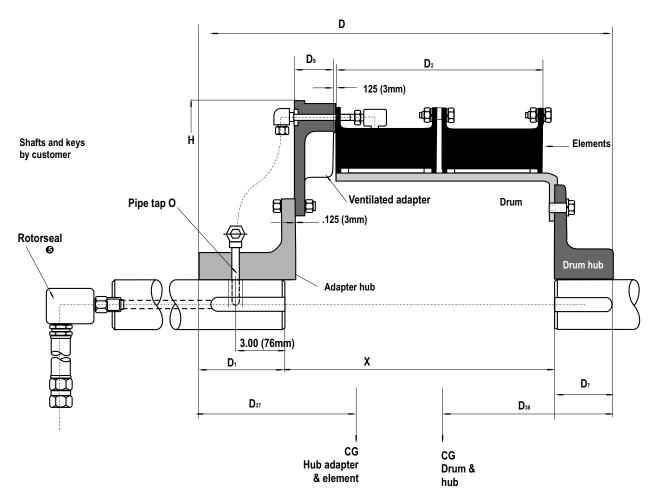
The state of the s	Part number										
SIZE	Element 7	Ventilated Adapter	Adapter hub	Drum hub							
11.5FKT500	101006	216911	216633	216331							
14FKT500	101060	216912	216643	216341							
16FKT600	101109	216913	216653	216351							
20FKT600	101158	216914	216663	216361							
24FKT650	101208	216915	216673	216371							
28FKT650	101260	216916	216683	216381							
33FKT650	101303	216917	216693	216391							
37FKT650	101358	216918	216703	216401							
42FKT650	101402	216919	216713	216411							

<sup>\*</sup> The data displayed in the catalog is current and subject to change without previous notice.

- 1- Request by part number. Rotorseal and hose are not included.
- 2- The torque indicated is dynamic; the static torque is approximately 25% greater. The torque in each application depends upon the air pressure and the speed.
- 3- Weight referred to minimum Ø of shaft. Rotorseal and hose are not included.
- 4- NPT thread
- 5- Refer to Rotorseal section of technical catalog for assembly and dimensional information
- 6- Weight referred to minimum Ø of shaft
- 7- Refers only to the basic part number.
  When ordering please specify number of inlets and type of connections.



### Ventilated adapter arrangement - Dimensional data Dual Narrow series 11,5 to 42



ENGL	ISH	lb.in @ 75 psi		3 Ib					Dir	mensio	ns in i	nches					
11.5FKT500	216221	54000	C2	460	3.00	4.00	28.75	5.75	12.75	7.00	2.75	10.9	9.4	20.38	2	1/4-18	16.00
14FKT500	216222	78400	C2	634	3.50	4.75	27.50	5.75	12.69	5.75	2.75	11.0	8.9	24.63	2	1/2-14	16.00
16FKT600	216223	130000	C2	802	4.25	5.00	31.56	6.50	15.19	6.50	2.75	12.4	9.8	26.63	2	1/2-14	18.56
20FKT600	216224	186000	C2	1033	4.75	6.00	32.56	7.00	15.94	7.00	2.75	12.2	9.7	30.63	2	1/2-14	18.56
24FKT650	216225	270000	D2	1449	5.25	7.50	34.31	7.50	15.94	7.50	2.75	12.6	9.7	35.13	2	1/2-14	19.31
28FKT650	216226	364000	D2	1748	5.75	8.50	35.31	8.00	15.94	8.00	2.75	12.8	9.9	39.13	2	1/2-14	19.31
33FKT650	216227	510000	R2	2477	6.50	9.00	38.38	9.50	15.94	9.50	2.75	13.8	11.0	45.88	2	3/4-14	19.38
37FKT650	216228	640000	R2	2868	7.00	9.50	39.38	10.00	15.94	10.00	2.75	14.2	11.2	49.88	2	3/4-14	19.38
42FKT650	216229	760000	R3	3436	7.50	10.50	41.38	11.00	15.94	11.00	2.75	14.7	11.5	54.88	2	3/4-14	19.38
SIZE	Part 1	M. Torque	Rotoseal	Weight	min	max			_	,	,	,	,		N°	Size	
SIZE	number	rating	size	Mass	Bore min	e range max	D	D <sub>1</sub>	D <sub>2</sub>	D <sub>7</sub>	D <sub>9</sub>	D <sub>37</sub>	D <sub>38</sub>	Н	N°	O 4	Х
11.5FKT500	216221	6100	C2	208	76	102	730	146	324	178	70	276	239	518	2	1/4-18	406
14FKT500	216222	8860	C2	287	89	121	699	146	322	146	70	279	226	626	2	1/2-14	406
16FKT600	216223	14698	C2	363	108	127	802	165	386	165	70	314	249	676	2	1/2-14	471
20FKT600	216224	21020	C2	468	121	152	827	178	386	178	70	309	246	778	2	1/2-14	471
24FKT650	216225	30516	D2	657	133	191	871	191	405	191	70	320	246	892	2	1/2-14	490
28FKT650	216226	41141	D2	793	146	216	897	203	405	203	70	325	251	994	2	1/2-14	490
33FKT650	216227	57642	R2	1123	165	229	975	241	405	241	70	350	279	1165	2	3/4-14	492
37FKT650	216228	72336	R2	1300	178	241	1000	254	405	254	70	361	284	1265	2	3/4-14	492
42FKT650	216229	85900	R3	1558	191	267	1051	279	405	279	70	373	292	1394	2	3/4-14	492
SI		N.m @ 5.2 bar		kg					Dime	ensions	s in mil	imeter	s				

<sup>\*</sup> The data displayed in the catalog is current and subject to change without previous notice.

### **FKT Clutch application**

### Gap mounted arrangement - Technical data





ENGLISH	lb	lb-ft²	lb	lb-ft²	lb	lb-ft²	lb	lb-ft²
11.5FKT500	96	43	70	19	46	9	35	2
14FKT500	128	78	102	35	66	19	65	4
16FKT600	151	115	139	50	94	35	62	4
20FKT600	179	193	224	122	139	78	95	9
24FKT650	246	369	260	174	178	148	124	19
28FKT650	280	537	514	534	231	269	240	59
33FKT650	392	1083	716	811	312	486	347	93
37FKT650	433	1400	940	1404	340	691	398	159
42FKT650	485	1990	1284	2106	424	110	545	243
	Weight	Wk²	Weight	Wk²	Weight	Wk²	Weight	Wk²
SIZE	Elei	ment	Ventilated	d Adapter	Adapt	er hub	Drum	n hub
	Mass	J	Mass	7	Mass	J	Mass	J
11.5FKT500	43	1.81	32	0.80	21	0.38	16	0.08
14FKt500	58	3.28	46	1.47	30	0.80	29	0.17
16FKT500	68	4.84	63	2.10	43	1.47	28	0.17
20FKT600	81	8.12	101	5.13	63	3.28	43	0.38
24FKT650	111	15.53	118	7.32	81	6.23	56	0.80
28FKT650	127	22.60	233	22.48	105	11.32	109	2.48
33FKT650	178	45.59	324	34.14	141	20.46	157	3.91
37FKT650	196	58.94	426	59.10	154	29.09	180	6.69
42FKT650	220	83.77	582	88.66	192	46.31	247	10.23
SI	Kg	Kg-m²	Kg	Kg-m²	Kg	Kg-m²	Kg	Kg-m²

	Part number											
SIZE	Element 10	Ventilated Adapter	Adapter hub	Drum hub								
11.5FKT500	101002	216630	216030	216330								
14FKT500	101050	216640	216040	216340								
16FKT600	101102	216650	216050	216350								
20FKT600	101152	216660	216060	216360								
24FKT650	101202	216670	216070	216370								
28FKT650	101252	216680	216080	216380								
33FKT650	101300	216690	216090	216390								
37FKT650	101350	216700	216100	216400								
42FKT650	101400	216710	216110	216410								

<sup>\*</sup> The data displayed in the catalog is current and subject to change without previous notice.

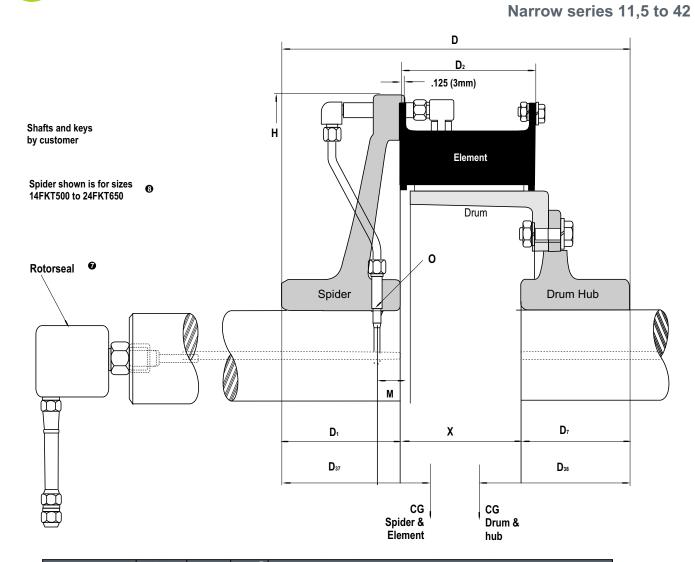
### NOTES:

- 1- Request by part number. Rotorseal and hose are not included.
- 2- The torque indicated is dynamic; the static torque is approximately 25% greater. The torque in each application depends upon the air pressure and the speed.
- 3- Weight referred to minimum Ø of shaft. Rotorseal and hose are not included.
- 4- M (in) =0.268 (H/2 -radius of bore) + 0.34 M (mm) =6,8 (H/2 -radius of bore) + 8,7
- 5- NPT thread
- 6- Pipe tap not requires. Thru hole diamenter 0.44 in (11 mm).
- 7- Refer to Rotorseal section of technical catalog for assembly and dimensional information
- 8- Refer to FKT Spider piping and configuration catalog page for other sizes.
- 9- Based upon minimum bores.
- 10- Refers only to the basic part number.

When ordering please specify number of inlets and type of connections.



### Gap mounted arrangement- Dimensional data



ENGL	ISH	lb.in @ 75 psi		Ib 3					Dim	ensior	ıs in ir	nches				
11.5FKT500	216001	27000	B2	247	2.50	4.13	16.09	4.34	6.13	5.00	5.3	5.5	20.00	4	6	6.75
14FKT500	216002	39200	B2	361	2.75	5.00	18.06	5.50	6.13	5.75	6.0	5.8	24.00	1.44	3/8-18	6.81
16FKT600	216003	65000	B2	446	3.25	5.00	19.31	5.50	7.38	5.75	6.2	6.5	26.00	1.44	3/8-18	8.06
20FKT600	216004	93000	C2	637	3.75	5.50	20.56	6.00	7.38	6.50	6.0	6.9	30.00	1.44	3/8-18	8.06
24FKT650	216005	135000	C2	808	4.25	6.00	21.56	6.50	7.69	6.50	6.6	7.2	34.63	1.44	3/8-18	8.56
28FKT650	216006	182000	C2	1265	4.75	8.00	24.56	8.00	7.69	8.00	6.9	7.9	38.63	5.00	1/2-14	8.56
33FKT650	216007	255000	D2	1767	5.25	9.50	26.56	9.00	7.69	9.00	7.5	8.3	45.25	5.00	1/2-14	8.56
37FKT650	216008	320000	D2	2111	5.50	9.50	27.56	10.00	7.69	9.00	7.9	8.4	49.25	6.00	1/2-14	8.56
42FKT650	216009	380000	D2	2738	6.00	10.50	29.56	11.00	7.69	10.00	8.2	9.0	54.25	6.00	1/2-14	8.56
0175	1	2		Weight	min	max			-	20	20	120		7222	5	
SIZE	Part number	M. Torque rating	Rotoseal size	Mass	Bore min	range max	D	D <sub>1</sub>	D <sub>2</sub>	D,	D <sub>37</sub>	D <sub>34</sub>	Н	М	0	Х
11.5FKT500	216001	3050	B2	112	64	105	409	110	156	127	135	140	508			171
14FKT500	216002	4430	B2	164	70	127	459	140	156	146	152	147	610	37	3/8-18	173
16FKT600	216003	7346	B2	202	83	127	490	140	187	146	157	165	660	37	3/8-18	205
20FKT600	216004	10511	C2	289	95	140	522	152	187	165	152	175	762	37	3/8-18	205
24FKT650	216005	15258	C2	366	108	152	548	165	195	165	168	183	880	37	3/8-18	217
28FKT650	216006	20570	C2	573	121	203	624	203	195	203	175	201	981	127	1/2-14	217
33FKT650	216007	28821	D2	801	133	241	675	229	195	229	191	211	1149	127	1/2-14	217
37FKT650	216008	36168	D2	957	140	241	700	254	195	229	201	213	1251	152	1/2-14	217
42FKT650	216009	42949	D2	1241	152	267	751	279	195	254	208	229	1378	152	1/2-14	2171
SI		N.m @ 5.2 bar		kg					Dime	nsions	in mil	imeter	's			

<sup>\*</sup> The data displayed in the catalog is current and subject to change without previous notice.

### **FKT Clutch application**

### Gap mounted arrangement - Technical data

### **Dual Narrow series 11,5 to 42**



ENGLISH	lb	lb-ft²	lb	lb-ft²	lb	lb-ft²	lb	lb-ft²
11.5FKT500	197	86	71	19	83	16	43	2
14FKT500	258	156	102	35	139	40	60	4
16FKT600	307	230	236	111	175	66	82	6
20FKT600	363	386	295	167	234	138	124	13
24FKT650	497	736	408	285	293	258	215	42
28FKT650	565	1074	554	474	348	472	292	85
33FKT650	784	2166	802	965	507	827	395	123
37FKT650	871	2800	981	1356	553	1172	528	240
42FKT650	980	3980	1116	1868	662	1809	647	413
9	Weight	Wk²	Weight	Wk²	Weight	Wk²	Weight	Wk²
SIZE	Elei	ment	Spi	der	Dr	um	Drum	ı hub
	Mass	J	Mass	J	Mass	J	Mass	J
11.5FKT500	89	3.62	32	0.80	38	0.67	19	0.08
14FKT500	117	6.56	46	1.47	63	1.68	27	0.17
16FKT500	139	9.68	107	4.67	79	2.77	37	0.25
20FKT600	164	16.25	134	7.03	106	5.81	56	0.55
24FKT650	225	31.07	185	11.99	133	10.86	97	1.76
28FKT650	256	45.21	251	19.95	158	19.87	132	3.57
33FKT650	355	91.18	363	40.62	230	34.81	179	5.17
37FKT650	395	117.8	444	57.08	251	49.34	239	10.08
42FKT650	444	167.5	506	78.64	300	76.15	293	17.35
SI	Kg	Kg-m²	Kg	Kg-m²	Kg	Kg-m²	Kg	Kg-m²

		Part nu	Part number										
SIZE	Element 10	Spider	Drum	Drum hub									
11.5FKT500	101006	216631	216031	216331									
14FKT500	101060	216641	216041	216341									
16FKT600	101109	216651	216051	216351									
20FKT600	101158	216661	216061	216361									
24FKT650	101208	216671	216071	216371									
28FKT650	101260	216681	216081	216381									
33FKT650	101303	216691	216091	216391									
37FKT650	101358	216701	216101	216401									
42FKT650	101402	216711	216111	216411									

<sup>\*</sup> The data displayed in the catalog is current and subject to change without previous notice.

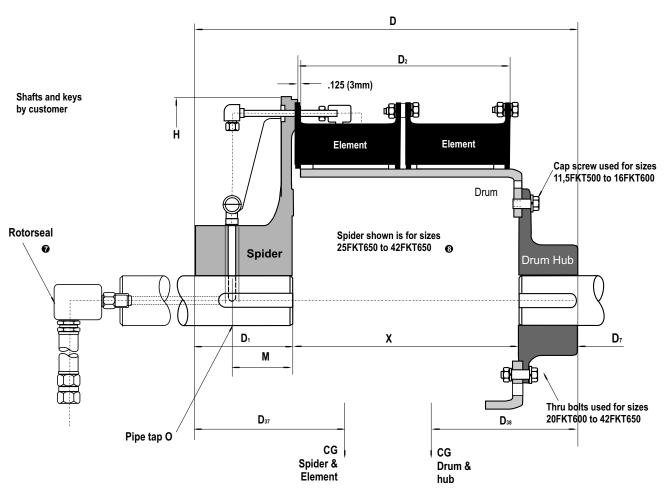
### NOTES:

- 1- Request by part number. Rotorseal and hose are not included.
- 2- The torque indicated is dynamic; the static torque is approximately 25% greater. The torque in each application depends upon the air pressure and the speed.
- 3- Weight referred to minimum Ø of shaft. Rotorseal and hose are not included.
- 4- M (in) =0.268 (H/2 -radius of bore) + 0.34 M (mm) =6,8 (H/2 -radius of bore) + 8,7
- 5- NPT thread
- 6- Pipe tap not requires. Thru hole diamenter 0.44 in (11 mm).
- 7- Refer to Rotorseal section of technical catalog for assembly and dimensional information.
- 8- Refer to FKT Spider piping and configuration catalog page for other sizes.
- 9- Based upon minimum bores.
- 10- Refers only to the basic part number.

When ordering please specify number of inlets and type of connections.



# FKT Clutch application Gap mounted arrangement- Dimensional data Dual Narrow series 11,5 to 42



ENGL	ISH	lb.in @ 75 psi		Ib 3					Dim	ensior	ns in ir	nches				
11.5FKT500	216001	54000	C2	394	3.00	4.00	25.22	4.84	12.75	7.00	8.8	9.4	20.00	4	6	13.38
14FKT500	216002	78400	C2	559	3.50	4.75	24.69	5.50	12.69	5.75	9.2	8.9	24.00	1.44	1/2-14	13.44
16FKT600	216003	130000	C2	800	4.25	6.00	27.94	5.50	15.19	6.50	9.6	9.7	26.00	4.00	1/2-14	15.94
20FKT600	216004	186000	C2	1016	4.75	6.00	29.94	7.00	15.19	7.00	10.2	9.7	30.00	5.00	1/2-14	15.94
24FKT650	216005	270000	D2	1413	5.25	7.50	31.69	7.50	15.94	7.50	10.1	9.9	34.63	5.00	3/4-14	16.69
28FKT650	216006	364000	D2	1759	5.75	8.50	32.69	8.00	15.94	8.00	10.7	11.0	38.63	5.00	3/4-14	16.69
33FKT650	216007	510000	R2	2488	6.50	9.00	35.25	9.00	15.94	9.50	11.1	11.2	45.25	5.00	3/4-14	16.75
37FKT650	216008	640000	R2	2933	7.00	9.50	36.75	10.00	15.94	10.00	11.8	11.5	49.25	6.00	3/4-14	16.75
42FKT650	216009	760000	R3	3405	7.50	10.50	38.75	11.00	15.94	11.00	8.6	9.8	54.25	6.00	3/4-14	16.75
0175	1	2	Deterrel	Weight	min	max			,		-				5	
SIZE	Part number	M. Torque rating	Rotoseal size	Mass	Bore	range max	D	D <sub>1</sub>	D <sub>2</sub>	D,	D <sub>37</sub>	D <sub>34</sub>	Н	M	0	х
11.5FKT500	216001	6100	C2	178	76	102	641	123	324	178	224	239	508	4	6	340
14FKT500	216002	8860	C2	253	89	121	627	140	322	146	234	226	610	37	1/2-14	341
16FKT600	216003	14690	C2	362	108	152	710	140	386	165	244	246	660	102	1/2-14	405
20FKT600	216004	21020	C2	460	121	152	760	178	405	178	259	246	762	127	1/2-14	405
24FKT650	216005	30516	D2	640	133	191	805	191	405	191	257	251	880	127	3/4-14	424
28FKT650	216006	41141	D2	797	146	216	830	203	405	203	272	279	981	127	3/4-14	424
33FKT650	216007	57642	R2	1128	165	229	895	229	405	241	282	284	1149	127	3/4-14	425
37FKT650	216008	72336	R2	1330	178	241	933	254	405	254	300	292	1251	152	3/4-14	425
42FKT650	216009	85900	R3	1544	191	267	984	279	405	279	218	249	1378	152	3/4-14	425
SI		N.m @ 5.2 bar		kg					Dimer	nsions	in mil	imeter	rs			

<sup>\*</sup> The data displayed in the catalog is current and subject to change without previous notice.

### **FKT Clutch application**

### Gap mounted arrangement - Technical data Wide series 14 to 66



ENGLISH	lb	lb-ft²	lb	lb-ft²	lb	lb-ft²	lb	lb-ft²
14FKT1000	213	127	205	79	122	35	70	5
16FKT1000	240	212	264	113	98	38	97	9
20FKT1000	282	309	295	167	169	112	150	21
24FKT1000	378	552	408	285	225	192	215	44
28FKT1000	431	826	554	574	295	350	297	82
32FKT1000	624	1570	727	781	371	559	407	127
38FKT1200	684	2330	1002	1502	552	1214	521	236
42FKT1200	895	3670	1116	1868	582	1567	677	378
46FKT1200	980	4830	1504	2968	729	2357	813	577
52FKT1200	1192	7285	2579	5087	852	3552	1125	1000
51FKT1600	1934	10580	2621	6706	890	4145	1475	1150
60FKT1600	2450	20532	4096	13346	1640	8810	2526	3034
66FKT1600	2630	24850	6500	19360	1905	15070	4940	6760
0	Weight	Wk²	Weight	Wk²	Weight	Wk²	Weight	Wk²
SIZE		ment		der		um	Drum	
1151551000	Mass	J	Mass	J	Mass	J	Mass	J
14FKT1000	96	5.34	93	3.32	55	1.47	32	0.21
16FKT1000	109	8.92	120	4.75	44	1.60	44	0.38
20FKT1000	128	13	134	7.03	77	4.72	68	0.88
24FKT1000	171	23.23	185	11.99	102	8.08	97	1.85
28FKT1000	195	34.77	251	24.16	134	14.74	135	3.45
32FKT1000	283	66.09	329	32.88	168	23.53	184	5.34
38FKT1200	310	98.09	454	63.23	250	51.11	236	9.93
42FKT1200	405	154.5	506	78.64	264	65.97	307	15.91
46FKT1200	444	203.3	682	124.9	330	99.23	368	24.29
52FKT1200	541	306.6	1169	214.1	386	149.2	510	42
	10.000.000							
51FKT1600	877	445.4	1188	282.3	403	174.5	669	48.41
51FKT1600 60FKT1600	877 1111	445.4 864.3	1188 1857	282.3 561.8	403 743	174.5 370	669 1145	48.41 127.7

0.77		Part nu	ımber	
SIZE	Element 10	Spider	Drum	Drum hub
14FKT1000	102030	216720	216120	216420
16FKT1000	102000	216730	216130	216430
20FKT1000	102050	216740	216140	216440
24FKT1000	102100	216750	216150	216450
28FKT1000	102150	216760	216160	216460
32FKT1000	102200	216770	216170	216470
38FKT1200	102250	216780	216180	216480
42FKT1200	102300	216790	216190	216490
48FKT1200	102350	216800	216200	216500
52FKT1200	102400	216810	216210	216510
51FKT1600	102450	216820	216220	216520
60FKT1600	102500	216830	216230	216530
66FKT1600	102550		216240	216540

<sup>\*</sup> The data displayed in the catalog is current and subject to change without previous notice.

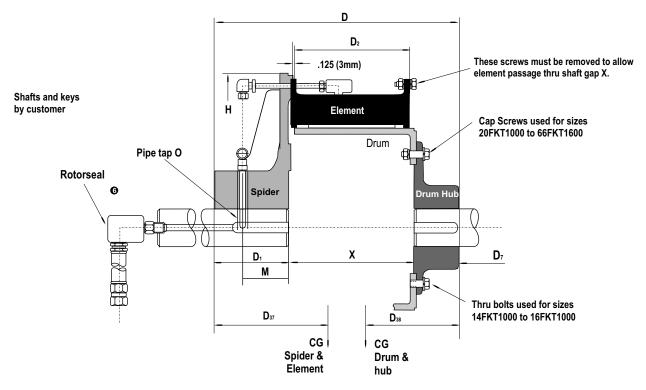
#### NOTES:

- 1- Request by part number. Rotorseal and hose are not included.
- 2- The torque indicated is dynamic; the static torque is approximately 25% greater. The torque in each application depends upon the air pressure and the speed.
- 3- Weight referred to minimum Ø of shaft. Rotorseal and hose are not included.
- 4- NPT thread
- 5- Spider is two piece construction consisting of a hub and adapter plate. D1, length thru bore is 20 in. (508 mm). D1, length from hub face to element is 21.63 in. (249 mm).
- 6- Refer to Rotorseal section of technical catalog for assembly and dimensional information
- 7- Spider shown used for the majority of element sizes. Refer to FKT Spider piping and configuration catalog page.
- 8- Based upon minimum bores.
- 9- Refers only to the basic part number.
  When ordering please specify number of inlets and type of connections.

21



# FKT Clutch application Gap mounted arrangement- Dimensional data Wide series 14 to 66



ENGL	ISH	lb.in @ 75 psi		lb <sup>3</sup>					Din	nensio	ns in i	nches				
14FKT1000	217001	85000	C2	610	3.63	5.00	24.38	5.50	11.56	7.00	7.0	8.8	24.00	4.00	3/8-18	11.88
16FKT1000	217002	114000	C2	699	3.88	6.00	22.88	5.50	11.56	5.50	6.7	6.6	26.00	4.00	3/8-18	11.88
20FKT1000	217003	161000	C2	869	4.50	6.25	25.88	7.00	11.56	7.00	7.5	8.1	30.00	5.00	3/8-18	11.88
24FKT1000	217004	219000	D2	1226	5.00	8.00	26.88	7.50	11.56	7.50	7.9	8.3	34.63	5.00	1/2-14	11.88
28FKT1000	217005	415000	D2	1577	5.50	8.50	27.88	8.00	11.56	8.00	8.0	8.7	38.63	5.00	1/2-14	11.88
32FKT1000	217006	296000	R2	2129	6.00	9.00	30.44	9.00	11.63	9.50	9.1	9.6	44.50	5.00	1/2-14	11.88
38FKT1200	217007	680000	R3	2759	7.25	9.25	34.13	10.00	13.75	10.00	9.5	10.6	50.00	6.00	1/2-14	14.13
42FKT1200	217008	819000	R3	3270	7.50	10.00	36.13	11.00	13.75	11.00	10.6	11.0	54.25	6.00	1/2-14	14.13
46FKT1200	217009	950000	R3	4026	8.00	10.00	36.13	11.00	13.75	11.00	10.0	11.3	61.00	6.00	1/2-14	14.13
52FKT1200	217010	1215000	R3	5748	8.75	11.00	39.63	12.50	14.25	12.50	10.3	12.3	67.75	7.00	3/4-14	14.63
51FKT1600	217011	1610000	R3	6920	9.50	12.50	48.88	15.00	18.25	15.00	13.9	14.3	67.75	7.00	3/4-14	18.88
60FKT1600	217012	2183000	R3	10750	10.50	18.00	50.75	16.00	18.50	16.00	14.2	15.2	77.75	7.00	1-11 1/2	18.75
66FKT1600		2800000	R3	16200	11.25	18.50	60.25	30	18.50	20.00	18.4	15.3	82.50	9.00	1-11 1/2	20.25
SIZE	Part number	M. Torque rating	Rotoseal size	Weight 3 Mass	min Bore i min	max range max	D	D <sub>1</sub>	D <sub>2</sub>	<b>D</b> <sub>7</sub>	D <sub>37</sub>	D <sub>34</sub>	н	М	0	х
14FKT1000	217001	9607	C2	276	92	127	619	140	294	178	178	224	610	102	3/8-18	302
16FKT1000	217002	12884	C2	317	99	152	581	140	294	140	170	168	660	102	3/8-18	302
20FKT1000	217003	18197	C2	406	114	159	657	178	294	178	191	206	762	127	3/8-18	302
24FKT1000	217004	24752	D2	556	127	203	683	191	294	191	201	211	880	127	1/2-14	302
28FKT1000	217005	33455	D2	715	140	216	708	203	294	203	203	221	981	127	1/2-14	302
32FKT1000	217006	46905	R2	965	152	229	773	229	295	241	231	244	1130	127	1/2-14	303
38FKT1200	217007	76857	R3	1251	184	235	867	254	349	254	241	269	1270	152	1/2-14	359
42FKT1200	217008	92567	R3	1483	191	254	918	279	349	279	269	279	1378	152	1/2-14	359
46FKT1200	217009	107373	R3	1826	203	254	918	279	349	279	254	287	1549	152	1/2-14	359
52FKT1200	217010	137325	R3	2607	222	279	1007	318	362	318	262	312	1721	178	3/4-14	372
51FKT1600	217011	181970	R3	3138	241	318	1242	381	464	381	353	363	1721	178	3/4-14	480
60FKT1600	217012	246733	R3	4876	267	457	1289	406	470	406	361	386	1975	178	1-11 1/2	476
66FKT1600		316470	R3	7348	286	470	1530	5	470	508	467	389	2096	229	1-11 1/2	514
SI		N.m @ 5.2 bar		kg					Dime	nsions	in mi	limete	rs			

<sup>\*</sup> The data displayed in the catalog is current and subject to change without previous notice.

### **FKT Clutch application**

### Gap mounted arrangement - Technical data

### **Dual Wide series 16 to 66**



	Part number												
SIZE	Element 9	Spider	Male Drum	Female Drum	Drum hub								
16FKT1000	102008	216731	216130	216131	216421								
20FKT1000	102058	216741	216140	216141	216441								
24FKT1000	102101	216751	216150	216151	216451								
28FKT1000	102158	216761	216160	216161	216461								
32FKT1000	102208	216771	216170	216171	216171								
38FKT1200	102258	216781	216180	216181	216481								
42FKT1200	102308	216791	216190	216191	216491								
48FKT1200	102358	216801	216200	216201	216501								
52FKT1200	102408	216811	216210	216211	216511								
51FKT1600	102458	216821	216220	216221	216521								
60FKT1600	102508	216831	216230	216231	216531								
66FKT1600	102558	216841	216240	216241	216542								

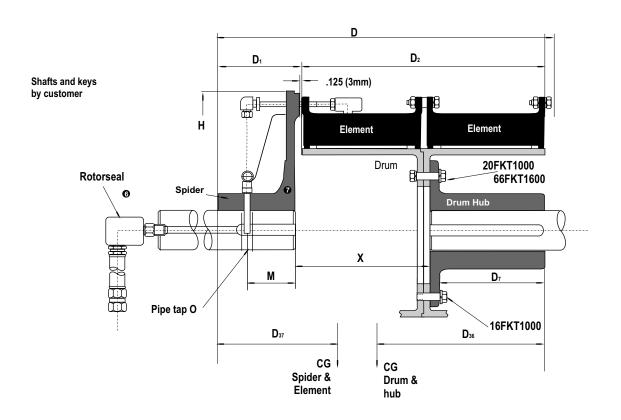
ENGLISH	lb	lb-ft²								
16FKT1000	430	380	264	113	98	38	94	37	94	37
20FKT1000	568	618	333	197	169	112	164	106	164	106
24FKT1000	756	1104	442	312	225	192	215	186	215	186
28FKT1000	862	1652	680	597	295	350	282	338	282	338
32FKT1000	1248	3140	967	932	371	559	352	537	352	537
38FKT1200	1368	4660	1350	1625	552	1214	530	1173	530	1173
42FKT1200	1790	7340	1763	2445	582	1567	550	1510	550	1510
46FKT1200	1960	9660	1855	3577	729	2357	700	2276	700	2276
52FKT1200	2384	14570	2854	5277	852	3552	820	3425	820	3425
51FKT1600	3868	21160	3640	7610	890	4145	860	4035	860	4035
60FKT1600	4900	41064	5402	14489	1640	8810	1590	8575	1590	8575
66FKT1600	5260	49700	8020	21750	1905	15070	1770	14340	1770	14340
8	Weight	Wk²								
SIZE	Elei	nent	Spi	der	Male	Drum	Female	Drum	Drum	n hub
	Mass	J								
16FKT1000	195	15.96	120	4.75	44	1.60	43	1.55	90	0.80
20FKT1000	257	26.01	151	8.29	77	4.70	74	4.58	92	1.34
24FKT1000	342	46.47	200	13.10	102	8.08	97	7.38	123	2.10
28FKT1000	390	69.54	308	25.13	134	14.74	128	14.23	168	4.16
32FKT1000	566	132.1	438	39.23	168	23.53	159	22.60	260	7.78
38FKT1200	620	196.1	612	68.41	250	51.11	240	49.38	365	15.49
42FKT1200	811	309	799	102.9	264	65.97	249	63.57	559	27.49
46FKT1200	889	406.6	840	150.5	330	99.23	317	95.82	596	36.03
52FKT1200	1080	613.3	1293	222.1	386	149.5	371	144.1	817	63.73
51FKT1600	1754	890.8	1649	320.3	403	174.5	390	169.8	1044	83.90
60FKT1600	2222	1728	2447	609.9	743	370.9	720	361	1879	209.1
66FKT1600	2385	2092	3633	915.6	864	634.4	802	603	2925	384.7
SI	Kg	Kg-m²	Kg	Kg-m²	Kg	Kg-m²	Kg	Kg-m²	Kg	Kg-m <sup>2</sup>

<sup>\*</sup> The data displayed in the catalog is current and subject to change without previous notice.

- 1- Request by part number. Rotorseal and hose are not included.
- 2- The torque indicated is dynamic; the static torque is approximately 25% greater. The torque in each application depends upon the air pressure and the speed.
- 3- Based upon minimum bores. Rotoseal and hose not included.
- 4- NPT thread
- 5- Spider is two piece construction consisting of a hub and adapter plate. D<sub>1</sub>, length thru bore is 20 in. (508 mm). D<sub>1</sub>, length from hub face to element is 21.63 in. (249 mm).
- 6- Refer to Rotorseal section of technical catalog for assembly and dimensional information
- 7- Spider shown used for the majority of element sizes. Refer to FKT Spider piping and configuration catalog page.
- 8- Based upon minimum bores.
- 9- Refers only to the basic part number. When ordering please specify number of inlets and type of connections. 23



# FKT Clutch application Gap mounted arrangement- Dimensional data Dual Wide series 16 to 66



ENGL	SH	lb.in @ 75 psi		Ib 3					D	imensi	ions in	inche	es			
16FKT1000	217002	228000	D2	1085	5.00	6.00	32.00	8.00	23.69	10.00	14.0	13.8	26.00	4.00	1/2-14	12.75
20FKT1000	217003	322000	R2	1440	5.50	6.50	33.59	9.50	23.69	9.50	15.3	14.8	30.00	5.00	1/2-14	12.75
24FKT1000	217004	438000	R2	1910	6.25	7.25	33.39	9.31	23.69	9.50	15.1	15.0	34.63	5.00	3/4-14	12.75
28FKT1000	217005	592000	R3	2490	6.75	8.00	34.08	10.00	23.69	10.00	14.5	15.3	38.63	5.00	3/4-14	12.75
32FKT1000	217006	830000	R3	3510	7.75	10.50	36.20	12.00	23.81	12.00	16.5	15.9	44.50	5.00	3/4-14	12.81
38FKT1200	217007	1360000	R3	4610	9.00	11.00	41.53	13.00	28.06	13.00	17.0	18.0	50.00	6.00	3/4-14	15.00
42FKT1200	217008	1638000	R3	5920	9.50	11.75	45.53	17.00	28.06	17.00	20.0	19.7	54.25	6.00	3/4-14	15.13
46FKT1200	217009	1900000	R3	6560	10.00	12.50	45.61	17.00	28.06	17.00	20.3	20.8	61.00	6.00	3/4-14	15.25
52FKT1200	217010	2430000	R3	8715	10.75	14.00	45.61	17.00	29.06	17.00	19.5	19.9	67.75	7.00	1-11 1/2	15.75
51FKT1600	217011	3220000	R3	11560	12.00	15.50	57.61	20.00	37.06	20.00	27.0	23.0	67.75	7.00	1-11 1/2	20.00
60FKT1600	217012	4366000	R3	17675	13.25	20.00	62.71	24.00	37.56	24.00	27.8	26.0	77.75	7.00	1 1/4 11 1/2	20.38
66FKT1600		5600000	R3	22960	15.00	22.00	82.00	5	37.00	30.00	24.0	22.0	82.50	9.00	1 1/4 11 1/2	22.00
SIZE	Part number	M. Torque rating	Rotoseal size	Weight 3 Mass	min Bore min	max range max	D	D <sub>1</sub>	D <sub>2</sub>	<b>D</b> <sub>7</sub>	D <sub>37</sub>	D <sub>34</sub>	н	М	o	х
16FKT1000	217002	25800	D2	492	127	152	813	203	602	254	356	351	660	102	1/2-14	324
20FKT1000	217003	36400	R2	652	140	165	853	241	602	241	389	376	762	127	1/2-14	324
24FKT1000	217004	495000	R2	865	159	184	848	236	602	241	384	381	880	127	3/4-14	324
28FKT1000	217005	66900	R3	1129	171	203	866	254	602	254	368	389	981	127	3/4-14	324
32FKT1000	217006	93800	R3	1592	197	267	919	305	605	305	419	404	1130	127	3/4-14	325
38FKT1200	217007	154000	R3	2091	229	279	1055	330	713	330	432	457	1270	152	3/4-14	381
42FKT1200	217008	185000	R3	2685	241	298	1156	432	713	432	508	500	1378	152	3/4-14	384
46FKT1200	217009	215000	R3	2975	254	318	1158	432	713	432	516	528	1549	152	3/4-14	387
52FKT1200	217010	275000	R3	3953	273	356	1184	432	738	432	495	505	1721	178	1-11 1/2	400
51FKT1600	217011	364000	R3	5243	305	394	1463	508	941	508	686	584	1721	178	1-11 1/2	508
60FKT1600	217012	493000	R3	8017	337	508	1579	610	954	610	706	660	1975	178	1 1/4 11 1/2	518
66FKT1600		633000	R3	10414	381	559	2083	5	940	762	610	559	2096	229	1 1/4 11 1/2	559
SI		N.m @ 5.2 bar		kg 3					Din	nensio	ns in n	nilime	ters			

<sup>\*</sup> The data displayed in the catalog is current and subject to change without previous notice.

### FKT - Brake application Technical data

### Narrow series 11,5 to 42



ENGLISH	lb	lb	lb-ft²	lb	lb-ft²
11.5FKT500	96	46	9	35	2
14FKT500	128	66	19	65	4
16FKT600	151	94	35	62	4
20FKT600	179	139	78	95	9
24FKT650	246	178	148	124	19
28FKT650	280	231	269	240	59
33FKT650	392	312	486	347	93
37FKT650	433	340	691	398	159
42FKT650	485	424	110	545	243
	Weight	Weight	Wk²	Weight	Wk²
SIZE	Element	Dr	um	Drum	hub
	Mass	Mass	J	Mass	J
11.5FKT500	43	21	0.38	16	0.08
14FKT500	58	30	0.80	29	0.17
16FKT500	68	43	1.47	28	0.17
20FKT600	81	63	3.28	43	0.38
24FKT650	111	81	6.23	56	0.80
28FKT650	127	105	11.32	109	2.48
33FKT650	178	141	20.46	157	3.91
37FKT650	196	154	29.09	180	6.69
	190	101			
42FKT650	220	192	46.31	247	10.23

<sup>\*</sup> The data displayed in the catalog is current and subject to change without previous notice.

0.75		Part number	
SIZE	Element 1	Drum	Hub
11.5FKT500	101002	216030	216330
14FKT500	101050	216040	216340
16FKT600	101102	216050	216350
20FKT600	101152	216060	216360
24FKT650	101202	216070	216370
28FKT650	101252	216080	216380
33FKT650	101300	216090	216390
37FKT650	101350	216100	216400
42FKT650	101400	216110	216410

### NOTES:

- 1- Request by part number. Rotorseal and hose are not included.
- 2- The torque indicated is dynamic; the static torque is approximately 25% greater. The torque in each application depends upon the air pressure and the speed.
- 3- Based upon minimum bores.
- 4- Tolerance for sizes:

11.5 to 20 + 0.000/-0.005 in

(+ 0,00/-0,13 mm)

24 to 28 + 0.000/-0.008 in

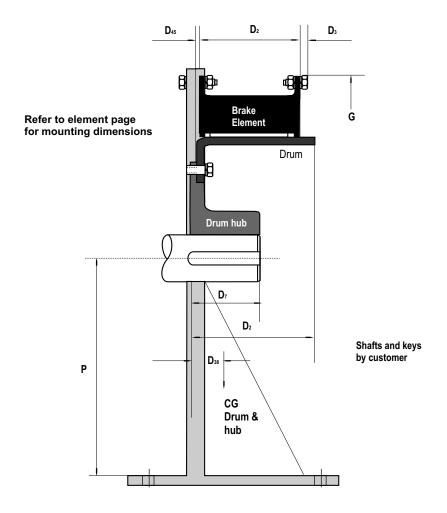
(+ 0,00/-0,20 mm)

33 to 42 + 0.000/-0.010 in

(+ 0,00/-0,13 mm)



Narrow series 11,5 to 42



ENGL	.ISH	lb.in @ 75 psi	lb			ı	Dimension	s in inches			
11.5FKT500	215201	27000	177	2.50	4.13	7.25	6.13	5.00	2.9	0.94	19.625
14FKT500	215202	39200	259	2.75	5.00	7.38	6.13	5.75	3.1	1.07	23.500
16FKT600	215203	65000	307	3.25	5.00	8.50	7.38	5.75	3.3	0.94	25.500
20FKT600	215204	93000	413	3.75	5.50	8.63	7.38	6.50	3.2	1.06	29.500
24FKT650	215205	135000	548	4.25	6.00	9.13	7.69	6.50	3.2	1.16	34.000
28FKT650	216206	182000	751	4.75	8.00	9.13	7.69	8.00	3.2	1.16	38.000
33FKT650	215207	255000	1051	5.25	9.50	9.13	7.69	9.00	3.5	1.16	44.625
37FKT650	215208	320000	1171	5.50	9.50	9.13	7.69	9.00	3.2	1.16	48.625
42FKT650	215209	380000	1454	6.00	10.50	9.13	7.69	10.00	3.4	1.16	53.625
	1	2	Weight	min	max			100	223		
SIZE	Part number	M. Torque rating	3 Mass		range	D	D <sub>2</sub>	D <sub>7</sub>	D <sub>38</sub>	D <sub>45</sub>	G
	200000000000000000000000000000000000000		20000	min	max						
11.5FKT500	215201	3050	80	64	105	184	156	127	74	24	498.5
14FKT500	215202	4430	117	70	127	187	156	146	79	27	596.9
16FKT600	215203	7346	139	83	127	216	187	146	84	24	647.7
20FKT600	215204	10511	187	95	140	219	187	165	81	27	749.3
24FKT650	215205	15258	248	108	152	232	195	165	81	29	863.6
28FKT650	216206	20570	340	121	203	232	195	203	81	29	965.2
33FKT650	215207	28821	476	133	241	232	195	229	81	29	113.5
37FKT650	215208	36168	531	140	241	232	195	229	81	29	1235.1
42FKT650	215209	42949	659	152	267	232	195	254	86	29	1362.1
S	ı	N.m @ 5.2 bar	kg			Di	mensions i	n milimete	rs		

<sup>\*</sup> The data displayed in the catalog is current and subject to change without previous notice.

### FKT - Brake application Technical data

### Wide series 14 to 66



ENGLISH	lb	lb	lb-ft²	lb	lb-ft²
14FKT1000	213	122	35	70	5
16FKT1000	240	98	38	106	10
20FKT1000	282	169	112	173	23
24FKT1000	378	225	192	243	47
28FKT1000	431	295	350	332	88
32FKT1000	624	371	559	450	133
38FKT1200	684	552	1214	600	253
42FKT1200	895	582	1567	780	430
46FKT1200	980	729	2357	950	690
52FKT1200	1192	852	3552	1212	1136
51FKT1600	1934	890	4145	1961	2167
60FKT1600	2450	1640	8810	2604	3270
66FKT1600	2630	1905	19360	4940	6760
	Wk²	Weight	Wk²	Weight	Wk²
SIZE	Element	Dr	rum	Drun	n hub
	J	Mass	J	Mass	J
14FKT1000	96	55	1.47	32	0.21
16FKT1000	109	44	1.60	48	0.42
20FKT1000	128	77	4.71	78	0.97
24FKT1000	171	102	8.08	110	1.97
28FKT1000	195	134	14.73	150	3.70
32FKT1000	283	168	23.53	204	5.59
38FKT1200	310	250	51.10	272	10.65
42FKT1200	406	264	65.97	353	18.10
46FKT1200	444	330	99.23	430	29.04
52FKT1200	541	386	149.5	549	47.91
51FKT1600	877	403	174.5	889	91.23
60FKT1600	1111	744	370.0	1181	137.6
66FKT1600	1193	864	815.0	2240	284.5
0011111000	1100	555.53		110000000	Kg-m²

<sup>\*</sup> The data displayed in the catalog is current and subject to change without previous notice.

0.77		Part number	
SIZE	Element 1	Drum	Hub
14FKT1000	102030	216120	216420
16FKT1000	102000	216130	216430
20FKT1000	102050	216140	216440
24FKT1000	102100	216150	216450
28FKT1000	102150	216160	216460
32FKT1000	102200	216170	216470
38FKT1200	102250	216180	216480
42FKT1200	102300	216190	216490
48FKT1200	102350	216200	216500
52FKT1200	102400	216210	216510
51FKT1600	102450	216220	216520
60FKT1600	102500	216230	216530
66FKT1600	102550	216240	216540

### NOTES:

- 1- Request by part number. Rotorseal and hose are not included.
- 2- The torque indicated is dynamic; the static torque is approximately 25% greater.

The torque in each application depends upon the air pressure and the speed.

- 3- Based upon minimum bores.
- 4- Tolerance for sizes:

14 to 20 + 0.000/-0.005 in

(+ 0,00/-0,13 mm)

24 to 28 + 0.000/-0.008 in

(+ 0,00/-0,20 mm)

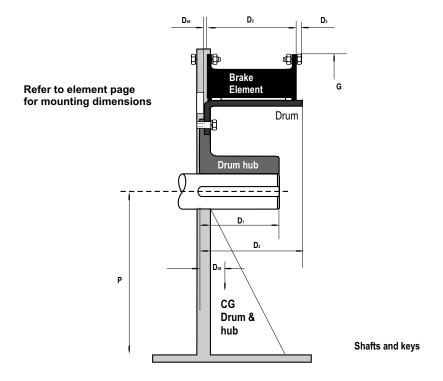
32 to 60 + 0.000/-0.010 in

(+ 0,00/-0,13 mm)

66 + 0.000/-0.005 in (+ 0,00/-0,13 mm)



### Wide series 14 to 66



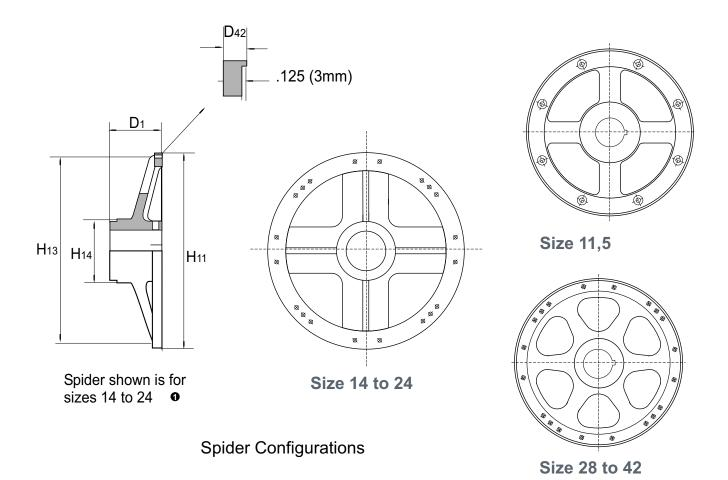
ENGL	.ISH	lb.in @ 75 psi	lb			ı	Dimension	s in inches			
14FKT1000	217201	85000	405	3.63	5.00	12.38	11.56	7.00	5.0	0.75	23.500
16FKT1000	217202	114000	444	3.88	6.00	12.38	11.56	5.50	3.9	0.75	25.500
20FKT1000	217203	161000	624	4.50	6.25	12.38	11.56	5.00	4.3	0.75	29.500
24FKT1000	217204	219000	846	5.00	8.00	12.63	11.56	7.50	4.4	1.00	34.000
28FKT1000	217205	296000	1058	5.50	8.50	12.63	11.56	8.00	4.4	1.00	38.000
32FKT1000	217206	415000	1445	6.00	9.00	12.63	11.63	9.50	4.6	1.00	43.875
38FKT1200	217207	680000	1836	7.25	8.25	14.75	13.75	10.00	5.1	1.00	49.375
42FKT1200	217208	819000	2257	7.50	10.00	14.75	13.75	11.00	5.0	1.00	53.625
46FKT1200	217209	950000	2659	8.00	10.00	15.00	13.75	11.00	5.0	1.25	60.250
52FKT1200	217210	1215000	3256	8.75	11.00	15.25	14.25	12.50	5.1	1.25	67.000
51FKT1600	217211	1610000	4785	9.50	12.50	19.50	18.25	15.00	6.7	1.25	67.000
60FKT1600	217212	2183000	6694	10.50	18.00	19.63	18.50	16.00	6.9	1.50	77.000
66FKT1600	217213	2800000	9475	11.25	18.50	20.38	18.50	20.00	8.7	2.00	82.123
SIZE	Part number	M. Torque rating	Weight 3 Mass	min Bore min	max range max	D	D <sub>2</sub>	D <sub>7</sub>	D <sub>38</sub>	D <sub>45</sub>	G 4
14FKT1000	217201	9610	183	92	127	314	2947	178	127	19	596.9
16FKT1000	217202	12884	201	99	152	314	294	140	99	19	647.7
20FKT1000	217203	18197	283	114	159	314	294	178	109	19	749.3
24FKT1000	217204	24752	383	127	203	321	294	191	112	25	863.6
28FKT1000	217205	33455	479	140	216	321	294	203	112	25	965.2
32FKT1000	217206	46905	655	152	229	321	295	241	117	25	1114.4
38FKT1200	217207	76857	832	184	235	375	349	254	130	25	1254.1
42FKT1200	217208	92567	1023	191	254	375	349	279	127	25	1362.1
46FKT1200	217209	10737	1206	203	254	381	349	279	127	32	1530.4
52FKT1200	217210	137325	1076	222	279	387	362	318	130	32	1701.8
51FKT1600	217211	181970	2170	241	318	495	464	381	170	32	1701.8
60FKT1600	217212	246733	3036	267	457	499	470	406	175	38	1955.8
66FKT1600	217213	316470	4297	286	470	518	470	508	221	51	2085.9
SI		N.m @ 5.2 bar	kg			Di	mensions i	n milimete	rs		

<sup>\*</sup> The data displayed in the catalog is current and subject to change without previous notice.

### FKT - Assembly components Technical and Dimensional data

### **Spider - Single Narrow series**





ENGL	.ISH	lb	lb-ft²					
11.5FKT500	216630 <sup>2</sup>	70	19	4.34	0.59	20.00	N/A	6.00
14FKT500	216640	102	35	5.50	1.06	24.00	21.25	8.00
16FKT600	216650	139	50	5.50	1.06	26.00	23.25	8.00
20FKT600	216660	224	122	6.00	1.06	30.00	27.00	8.50
24FKT650	216670	260	174	6.50	1.06	34.63	31.00	9.00
28FKT650	216680	514	534	8.00	1.13	38.63	35.25	11.50
33FKT650	216690	716	811	9.00	1.13	45.25	41.00	13.50
37FKT650	216700	940	1404	10.00	1.25	49.25	45.50	13.50
42FKT650	216710	1284	2106	11.00	1.31	54.25	50.48	16.50
SIZE	Part number	Weight Mass	Wk² J	D <sub>1</sub>	D <sub>42</sub>	Н,,	H <sub>13</sub>	H <sub>14</sub>
11.5FKT500	216630 <sup>2</sup>	32	0.80	110	15	508	N/A	152
14FKT500	216640	46	1.47	140	27	610	540	203
16FKT600	216650	63	2.11	140	27	660	591	203
20FKT600	216660	101	5.14	450		760	686	216
		101	5.14	152	27	762	000	210
24FKT650	216670	118	7.33	165	27	880	787	229
24FKT650 28FKT650					1000000		131.25	
	216670	118	7.33	165	27	880	787	229
28FKT650	216670 216680	118	7.33 22.48	165 203	27 29	880 981	787 895	229
28FKT650 33FKT650	216670 216680 216690	118 233 324	7.33 22.48 34.14	165 203 229	27 29 29	880 981 1149	787 895 1041	229 292 343

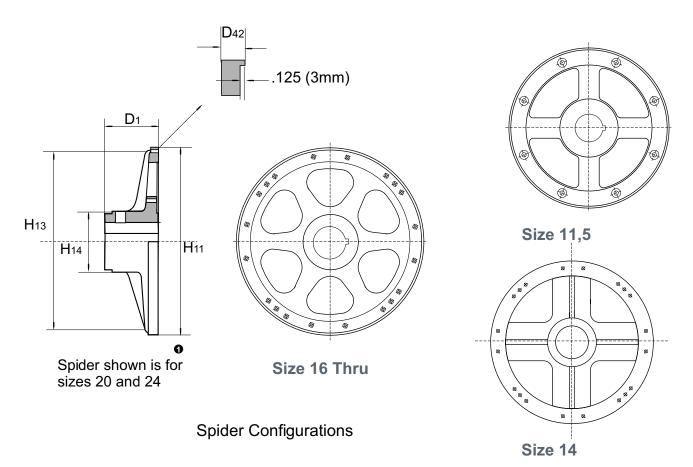
<sup>\*</sup> The data displayed in the catalog is current and subject to change without previous notice.

- 1- Refer to FKT Spider piping and configuration catalog page for other sizes.
- 2- Part number for two air passages.
  Part number for single air passage 216633.
- 3- Based upon minimum bores.



### FKT - Assembly components Technical and Dimensional data

### **Spider - Dual Narow series**



- 1- Refer to FKT Spider piping and configuration catalog page for other sizes.
- 2- Based upon minimum bores.

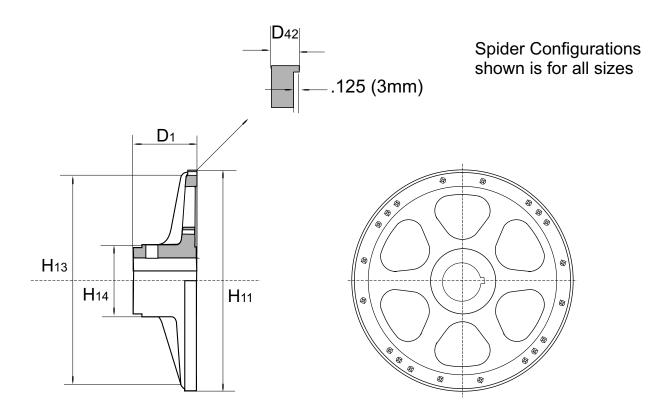
ENGL	_ISH	lb	lb-ft²					
11.5FKT500	216631	71	19	4.84	0.62	20.00	N/A	7.50
14FKT500	216641	102	35	5.50	1.06	24.00	21.25	8.00
16FKT600	216651	236	111	5.50	1.50	26.00	23.00	10.00
20FKT600	216661	295	167	7.00	1.13	30.00	27.00	10.00
24FKT650	216671	408	285	7.75	1.13	34.63	31.50	12.00
28FKT650	216681	554	474	8.00	1.13	38.63	35.25	14.00
33FKT650	216691	802	965	9.00	1.13	45.25	41.00	15.00
37FKT650	216701	981	1356	10.00	1.25	49.25	45.50	15.50
42FKT650	216711	1116	1868	11.00	1.31	54.25	50.50	16.50
SIZE	Part number	Weight Mass	Wk² J	D <sub>1</sub>	D <sub>42</sub>	Н,,	H <sub>13</sub>	H <sub>14</sub>
11.5FKT500	216631	32.20	0.80	123	15	508	N/A	152
14FKT500	216641	46.26	1.47	140	27	610	540	203
16FKT600	216651	107.05	4.67	140	38	660	591	203
20FKT600	216661	133.81	7.03	177	28	762	686	216
24FKT650	216671	185.06	11.99	197	28	880	787	229
28FKT650	216681	251.29	19.95	203	28	981	895	292
33FKT650	216691	363.78	40.62	229	28	1149	1041	343
37FKT650	216701	444.98	57.08	254	31	1251	1156	343
42FKT650	216711	506.21	78.64	279	33	1378	1282	419
S	ľ	kg	Km²					

<sup>\*</sup> The data displayed in the catalog is current and subject to change without previous notice.

### FKT - Assembly components Technical and Dimensional data

### **Spider - Single Wide series**





ENGL	.ISH	lb	lb-ft²					
14FKT1000	216720	205	79	5.50	1.13	24.00	20.00	8.00
16FKT1000	216730	236	11	5.50	1.50	26.00	23.00	10.00
20FKT1000	216740	295	167	7.00	1.13	30.00	27.00	10.00
24FKT1000	216750	408	285	7.75	1.13	34.63	31.50	12.00
28FKT1000	216760	554	474	8.00	1.13	38.63	35.25	14.00
32FKT1000	216770	727	781	9.00	1.13	44.50	41.00	15.00
38FKT1000	216780	1002	1502	10.00	1.25	50.00	45.50	15.50
42FKT1000	216790	1116	1868	11.00	1.31	54.25	50.50	16.50
46FKT1000	216800	1504	2968	11.00	1.50	61.00	56.50	17.00
52FKT1200	216810	2579	5087	12.50	1.69	67.75	63.25	23.00
51FKT1600	216820	2621	6706	15.00	1.69	67.75	63.25	20.00
60FKT1600	216830	4096	13346	16.00	1.88	77.75	63.25	26.00
SIZE	Part number	Weight Mass	Wk² J	D <sub>1</sub>	D <sub>42</sub>	H <sub>11</sub>	H <sub>13</sub>	H <sub>14</sub>
14FKT1000	216720	93	3.32	140	29	600	533	203
16FKT1000	216730	107	4.67	140	38	660	584	254
20FKT1000	216740	134	7.03	178	29	762	686	254
24FKT1000	216750	185	12.00	197	29	880	800	305
28FKT1000	216760	251	19.96	203	29	981	895	356
32FKT1000	216770	329	32.88	229	29	1130	1041	381
38FKT1000	216780	454	63.23	254	32	1270	1156	394
42FKT1000	216790	506	78.64	279	33	1378	1283	419
46FKT1000	216800	682	124.9	279	38	1549	1435	432
52FKT1200	216810	1169	214.1	318	43	1721	1607	584
51FKT1600	216820	1188	282.3	381	43	1721	1607	508
60FKT1600	216830	1858	561.8	406	48	1975	1829	660
s		kg	Km²	m² Dimensions in milimeters				

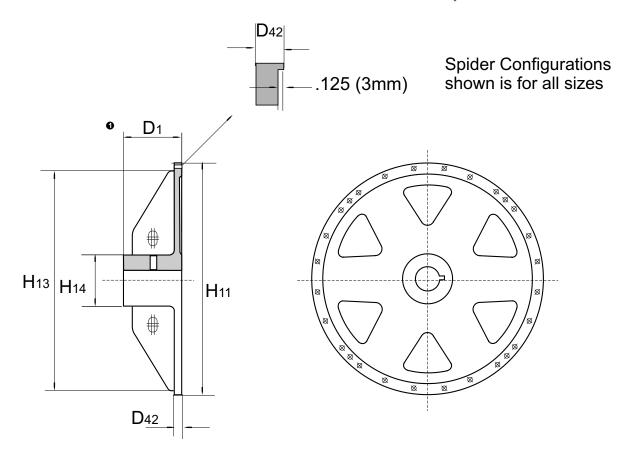
### \* The data displayed in the catalog is current and subject to change without previous notice.

- 1- Refer to FKT Spider piping and configuration catalog page for other sizes.
- 2- Based upon minimum bores.



### FKT - Assembly components Technical and Dimensional data

Spider - Dual Wide series

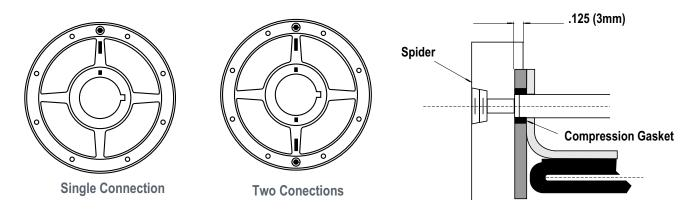


ENGL	_ISH	lb	lb-ft²					
16FKT1000	216731	264	113	8.00	1.50	26.00	23.00	10.00
20FKT1000	216741	333	197	9.50	1.13	30.00	27.00	11.00
24FKT1000	216751	442	312	9.31	1.13	34.63	31.50	12.50
28FKT1000	216761	680	597	10.00	1.13	38.63	35.25	14.00
32FKT1000	216771	967	932	12.00	1.13	44.50	41.00	16.75
38FKT1000	216781	1350	1625	13.00	1.25	50.00	45.50	18.50
42FKT1000	216791	1763	2445	17.00	1.31	54.25	50.50	19.00
46FKT1000	216801	1855	3577	17.00	1.44	61.00	56.50	20.00
52FKT1200	216811	2854	5277	17.00	1.69	67.75	63.25	23.00
51FKT1600	216821	3639	7611	20.00	1.69	67.75	63.25	25.00
60FKT1600	216831	5402	14489	24.00	1.88	77.75	72.00	30.00
							·	
SIZE	Part number	Weight Mass	Wk² 2 J	D <sub>1</sub>	D <sub>42</sub>	H <sub>11</sub>	H <sub>13</sub>	H <sub>14</sub>
SIZE 16FKT1000			2	D <sub>1</sub>	D <sub>42</sub>	H <sub>11</sub>	H <sub>13</sub>	H <sub>14</sub>
2414.00	number	Mass	2 J					
16FKT1000	number 216731	Mass 120	2 J 4.75	203	38	660	584	254
16FKT1000 20FKT1000	216731 216741	Mass 120 151	2 J 4.75 8.29	203	38 29	660 762	584 686	254 279
16FKT1000 20FKT1000 24FKT1000	216731 216741 216751	Mass 120 151 200	4.75 8.29 13.13	203 241 236	38 29 29	660 762 880	584 686 800	254 279 318
16FKT1000 20FKT1000 24FKT1000 28FKT1000	216731 216741 216751 216761	Mass 120 151 200 308	4.75 8.29 13.13 25.13	203 241 236 254	38 29 29 29	660 762 880 981	584 686 800 895	254 279 318 356
16FKT1000 20FKT1000 24FKT1000 28FKT1000 32FKT1000	216731 216741 216751 216761 216771	Mass 120 151 200 308 438	4.75 8.29 13.13 25.13 39.23	203 241 236 254 305	38 29 29 29 29	660 762 880 981 1130	584 686 800 895 1041	254 279 318 356 425
16FKT1000 20FKT1000 24FKT1000 28FKT1000 32FKT1000 38FKT1000	216731 216741 216751 216761 216771 216781	Mass 120 151 200 308 438 612	4.75 8.29 13.13 25.13 39.23 68.41	203 241 236 254 305 330	38 29 29 29 29 29 32	660 762 880 981 1130 1270	584 686 800 895 1041 1156	254 279 318 356 425 460
16FKT1000 20FKT1000 24FKT1000 28FKT1000 32FKT1000 38FKT1000 42FKT1000	216731 216741 216751 216761 216771 216781 216791	Mass 120 151 200 308 438 612 799	4.75 8.29 13.13 25.13 39.23 68.41 102.9	203 241 236 254 305 330 432	38 29 29 29 29 29 32 33	660 762 880 981 1130 1270	584 686 800 895 1041 1156 1283	254 279 318 356 425 460 483
16FKT1000 20FKT1000 24FKT1000 28FKT1000 32FKT1000 38FKT1000 42FKT1000	number  216731 216741 216751 216761 216771 216781 216791 216801	Mass 120 151 200 308 438 612 799 841	2 J 4.75 8.29 13.13 25.13 39.23 68.41 102.9 150.5	203 241 236 254 305 330 432 432	38 29 29 29 29 32 33 37	660 762 880 981 1130 1270 1378 1549	584 686 800 895 1041 1156 1283 1435	254 279 318 356 425 460 483 508
16FKT1000 20FKT1000 24FKT1000 28FKT1000 32FKT1000 38FKT1000 42FKT1000 46FKT1000 52FKT1200	216731 216741 216751 216761 216771 216781 216791 216801 216811	Mass 120 151 200 308 438 612 799 841 1294	2 J 4.75 8.29 13.13 25.13 39.23 68.41 102.9 150.5 222.1	203 241 236 254 305 330 432 432	38 29 29 29 29 29 32 33 37 43	660 762 880 981 1130 1270 1378 1549 1721	584 686 800 895 1041 1156 1283 1435	254 279 318 356 425 460 483 508

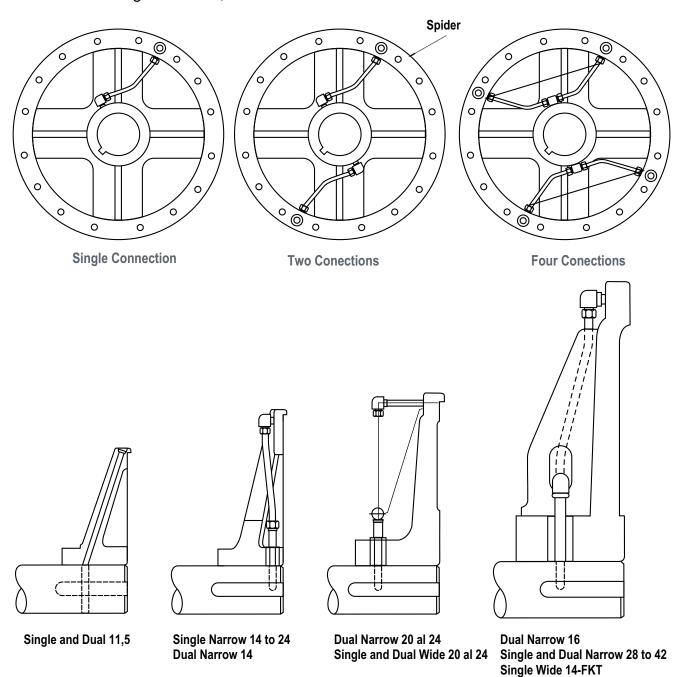
- 1- Refer to FKT Spider piping and configuration catalog page for other sizes.
- 2- Based upon minimum bores.

<sup>\*</sup> The data displayed in the catalog is current and subject to change without previous notice.





External spider piping versus numbers of connections for all other sizes of single and dual, narrow and wide FKT elements.

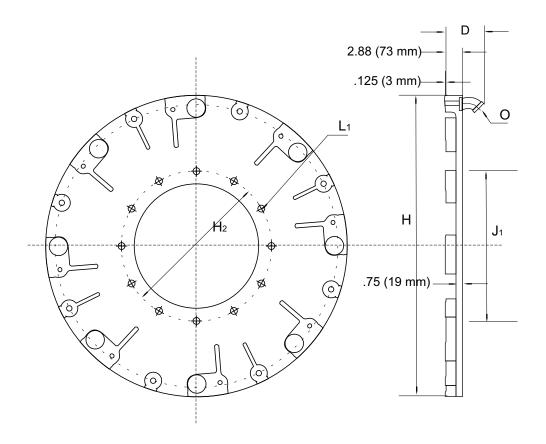


Single and Dual Wide 16-FKT 28 to 60



### FKT - Assembly components Technical and Dimensional data

### Ventilated adapter - Narrow series



- 1- Single adapter made of aluminum alloy, dual adapter made of cast iron.
- 2- Tolerance + 0.005/-0.000 in. (+ 0,13/-0,00 mm.)
- 3- NPT thread.

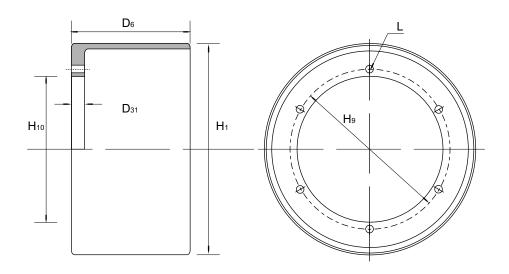
	ENGLISH		lb	lb-ft²	lb	lb-ft²		Di	mensions	s in inche	s	
11,5FKT500	216901	216911	28	13	73	35	3.94	20.38	8.250	6	0.53	1/4-8
14FKT500	216902	216912	38	16	103	70	3.94	24.63	10.750	6	0.78	3/8-18
16FKT600	216903	216913	48	40	130	108	4.38	26.63	12.125	8	0.78	3/8-18
20FKT600	216904	216914	56	63	146	167	4.38	30.63	16.750	10	0.78	3/8-18
24FKT650	216905	216915	74	110	194	297	4.38	35.13	19.500	14	0.78	3/8-1ఓ
28FKT650	216906	216916	81	157	219	424	4.38	39.13	23.00	18	0.78	3/8-18
33FKT650	216907	216917	96	255	259	686	4.44	45.88	29.000	20	0.78	1/2-14
37FKT650	216908	216918	121	381	321	1026	4.44	49.88	32.500	16	0.78	1/2-14
42FKT650	216909	216919	143	575	378	1550	4.44	54.88	37.500	10	1.03	1/2-14
	Part N°	Part Nº	Weight	Wk²	Weight	Wk²		7	2	N°	Size	3
SIZE	for single	for dual	Single	Adapter 1	Dual A	dapter 1	D	Н	J,	L	,	0
SIZE	for single element	for dual element	Single Mass	Adapter <sup>1</sup> J	Dual A Mass	dapter 1	D	Н	J,	N°	Size	0
11,5FKT500		LL PARTIE DE LA CONTRACTION DE					D 100	H 518	J <sub>1</sub>			0 1/4-8
	element	element	Mass	J	Mass	J			3 3	N°	Size	
11,5FKT500	element 216901	element 216911	Mass 13	J 0.55	Mass 33	J 1.47	100	518	210	N°	Size 13	1/4-8
11,5FKT500 14FKT500	216901 216902	216911 216912	Mass 13 17	J 0.55 0.67	Mass 33 47	J 1.47 2.94	100	518 626	210 273	N° 6	Size 13 20	1/4-8 3/8-18
11,5FKT500 14FKT500 16FKT600	216901 216902 216903	216911 216912 216913	Mass 13 17 22	0.55 0.67 1.68	Mass 33 47 59	1.47 2.94 4.54	100 100 111	518 626 676	210 273 308	N° 6 6 8	13 20 20	1/4-8 3/8-18 3/8-18
11,5FKT500 14FKT500 16FKT600 20FKT600	element 216901 216902 216903 216904	216911 216912 216913 216914	Mass 13 17 22 25	J 0.55 0.67 1.68 2.65	Mass 33 47 59 66	1.47 2.94 4.54 7.03	100 100 111 111	518 626 676 778	210 273 308 425	N° 6 6 8 10	Size 13 20 20 20	1/4-8 3/8-18 3/8-18 3/8-18
11,5FKT500 14FKT500 16FKT600 20FKT600 24FKT650	element 216901 216902 216903 216904 216905	216911 216912 216913 216914 216915	Mass 13 17 22 25 34	J 0.55 0.67 1.68 2.65 4.63	Mass 33 47 59 66 87	J 1.47 2.94 4.54 7.03 12.50	100 100 111 111 111	518 626 676 778 892	210 273 308 425 495	N° 6 6 8 10 14	Size 13 20 20 20 20 20	1/4-8 3/8-18 3/8-18 3/8-18 3/8-18
11,5FKT500 14FKT500 16FKT600 20FKT600 24FKT650 28FKT650	216901 216902 216903 216904 216905 216906	216911 216912 216913 216914 216915 216916	Mass 13 17 22 25 34 37	J 0.55 0.67 1.68 2.65 4.63 6.61	Mass 33 47 59 66 87 99	1.47 2.94 4.54 7.03 12.50 17.85	100 100 111 111 111 111	518 626 676 778 892 994	210 273 308 425 495 584	N° 6 6 8 10 14 18	Size 13 20 20 20 20 20 20	1/4-8 3/8-18 3/8-18 3/8-18 3/8-18 3/8-18
11,5FKT500 14FKT500 16FKT600 20FKT600 24FKT650 28FKT650 33FKT650	216901 216902 216903 216904 216905 216906 216907	216911 216912 216913 216914 216915 216916 216917	Mass 13 17 22 25 34 37 43	0.55 0.67 1.68 2.65 4.63 6.61 10.73	Mass 33 47 59 66 87 99 117	1.47 2.94 4.54 7.03 12.50 17.85 28.88	100 100 111 111 111 111 111 113	518 626 676 778 892 994 1165	210 273 308 425 495 584 737	N° 6 6 8 10 14 18 20	Size 13 20 20 20 20 20 20 20 20	1/4-8 3/8-18 3/8-18 3/8-18 3/8-18 3/8-18 1/2-14

<sup>\*</sup> The data displayed in the catalog is current and subject to change without previous notice.

### FKT - Assembly components Technical and Dimensional data

### Internal flange drums - Narrow series





ENGLISH			Dii	mensions	s in inch	es			lb	lb-ft²	inches	lb	lb-ft²
11,5FKT500	0.75	11.5	7.250	6.250	6	0.53	1/2-13	6.50	46	9	13.13	83	16
14FKT500	0.75	14.0	9.250	8.250	12	0.53	1/2-13	6.50	66	19	13.13	139	40
16FKT600	0.75	16.0	9.625	8.250	8	0.78	3/4-10	7.75	94	35	15.63	175	66
20FKT600	1.00	20.0	12.000	10.500	12	0.78	3/4-10	7.75	139	78	15.63	234	138
24FKT650	1.00	24.0	16.000	14.625	12	0.78	3/4-10	8.25	178	148	16.38	293	258
28FKT650	1.00	28.0	20.000	18.500	16	0.78	3/4-10	8.25	231	269	16.38	348	472
33FKT650	1.00	33.0	21.500	19.500	14	0.78	3/4-10	8.25	312	486	16.44	507	827
37FKT650	1.00	37.0	27.000	25.000	18	0.78	3/4-10	8.25	340	691	16.44	553	1172
42FKT650	1.13	42.0	31.000	29.000	20	0.78	3/4-10	8.25	424	1100	16.44	662	1809
0175	,	1		2	N°	Thru	Tapped	D <sub>6</sub>	Weight	Wk²	D <sub>6</sub>	Weight	Wk²
SIZE	D <sub>31</sub>	H,	Н,	H <sub>10</sub>	CONTRACTOR OF THE PROPERTY OF			Single drum			Dual drum		
					N°	Thru	Tapped	D <sub>6</sub>	Mass	J	D <sub>6</sub>	Mass	J
11,5FKT500	19	292	184.2	158.7	6	13	1/2-13	165	21	0.38	333	38	0.67
14FKT500	19	356	235.0	209.6	12	13	1/2-13	165	30	0.80	333	63	1.68
16FKT600	19	406	244.5	209.6	8	20	3/4-10	196	43	1.47	397	79	2.78
20FKT600	25	508	304.4	266.7	12	20	3/4-10	196	63	3.28	397	106	5.81
24FKT650	25	612	406.4	371.5	12	20	3/4-10	210	81	6.23	416	133	10.86
28FKT650	25	711	508.0	469.9	16	20	3/4-10	210	105	11.32	416	158	19.87
33FKT650	25	383	546.1	495.3	14	20	3/4-10	210	141	20.46	418	230	34.82
37FKT650	25	940	685.8	635.0	18	20	3/4-10	210	154	29.09	418	251	49.34
42FKT650	29	1067	787.4	736.6	20	20	3/4-10	210	192	46.31	418	300	76.16
SI	Dimensions in milimeters							Kg	Kg.m²	mm	Kg	Kg.m²	

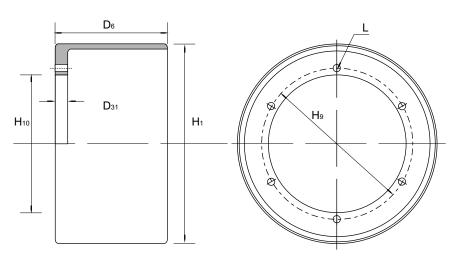
		Drum hub p	oart number			
SIZE	Single	element	Dual element			
SIZE	Thru holes	Tapped holes	Thru holes	Tapped holes		
11,5FKT500	216032	216030	216033	216031		
14FKT500	216042	216040	216043	216041		
16FKT600	216052	216050	216053	216051		
20FKT600	216062	216060	216063	216061		
24FKT650	216072	216070	216073	216071		
28FKT650	216082	216080	216083	216081		
33FKT650	216092	216090	216093	216091		
37FKT650	216102	216100	216103	216101		
42FKT650	216112	2160110	216113	216111		

### \* The data displayed in the catalog is current and subject to change without previous notice.

- 1- Tolerance + 0.000/-0.010 in. (+ 0,00/-0,25 mm.)
- 2- Tolerance + 0.003/-0.000 in. (+ 0,08/-0,00 mm.)
- 3- American National Standard for Inufied Screw threads.



# FKT - Assembly components Technical and Dimensional data Internal flange drums - Wide series



100 min 10	Drum par	t numbers
SIZE	Male	Female
14FKT1000	216120	N/A
16FKT1000	216140	216141
20FKT1000	216150	216151
24FKT1000	216160	216161
28FKT1000	216170	216171
32FKT1000	216180	216181
38FKT1000	216190	216191
42FKT1200	216200	216201
46FKT1200	216210	216211
52FKT1200	216220	216221
51FKT1600	216230	216231
60FKT1600	216240	216241
66FKT1600	216250	216251

- 1- The drums are provided without male register.
- 2- The number of part shown for the drum 16 is 216130 and there are 10 holes of ¾ ANC.
- 3- Tolerance +0.000/-0.010 in. (+0,00/-0,25 mm)
- 4- Tolerance by size: 14 to 51 + 0.003/-0.000 in. (+ 0,08/-0,00 mm.) 60 to 66 + 0.005/-0.000 in. (+ 0,13/-0,00 mm.)
- 5- 16 holes, 14 are available. Two holes 180° apart are not used.
- 6- 24 holes, 22 are available Two holes to 180° are not used.
- 7- 32 holes, 30 are available Two holes 180° apart are not used.
- 8- 36 holes, 34 are available Two holes 180° are not used.
- 9- Tapped Holes ½-13 ANC only.

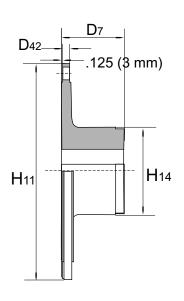
ENGLISH			Dimen	sions in in	ches			lb	lb-ft²	inches	lb	lb-ft²
14FKT1000	11.50	14	9.250	8.250	12	9	0.88	122	35	N/A	N/A	N/A
16FKT1000	11.50	16	11.500	10.000	2 5	0.78	1.00	98	38	0.88	90	37
20FKT1000	11.50	20	15.500	13.500	5	0.78	1.00	169	112	0.88	164	109
24FKT1000	11.50	24	16.000	14.625	5	0.78	1.00	225	192	0.88	215	186
28FKT1000	11.50	28	20.000	18.500	5	0.78	1.00	295	350	0.88	282	338
32FKT1000	11.50	32	21.000	19.000	6	0.78	1.00	371	559	0.88	352	537
38FKT1200	13.63	38	27.000	25.000	7	0.78	1.00	552	1214	0.88	530	1173
42FKT1200	13.63	42	31.000	29.000	8	0.78	1.13	582	1567	1.00	550	1510
46FKT1200	13.63	46	34.500	32.500	7	1.06	1.25	729	2357	1.13	700	2276
52FKT1200	13.85	52	40.000	38.000	6	1.06	1.25	852	3552	1.13	820	3425
51FKT1600	18.13	51	40.000	38.000	6	1.06	1.25	890	4145	1.13	860	4035
60FKT1600	17.75	60	46.000	42.000	24	1.56	1.75	1640	8810	1.63	1590	8575
66FKT1600	18.25	66	48.000	44.000	8	1.56	1.75	1905	15070	1.50	1770	14340
	_	3		4	N°	Size	D <sub>31</sub>	Weight	Wk²	D <sub>31</sub>	Weight	Wk²
SIZE	D <sub>6</sub>									The second second		
Contraction (	_6	Н,	Н,	H <sub>10</sub>	L Ho	1.0.35.27/	201015.01	register o	10.0000	LINE CARROLL	e register	STATE OF THE STATE
					N°	Size	D <sub>31</sub>	Mass	J	D <sub>31</sub>	Mass	J
14FKT1000	292	356	235.0	209.6	N° 12	1.0.35.27/	D <sub>31</sub>	Mass 55	10.0000	LINE CARROLL	-	J N/A
14FKT1000 16FKT1000					N°	Size	D <sub>31</sub>	Mass	J	D <sub>31</sub>	Mass	J
	292	356	235.0	209.6	N° 12	Size 9	D <sub>31</sub>	Mass 55	J 1.47	D <sub>31</sub> N/A	Mass N/A	J N/A
16FKT1000	292	356 406	235.0	209.6 254.0	N° 12 2 5	9 20	D <sub>31</sub> 22 25	Mass 55 44	J 1.47 1.60	D <sub>31</sub> N/A 22	Mass N/A 43	J N/A 1.55
16FKT1000 20FKT1000	292 292 292	356 406 508	235.0 292.1 381.0	209.6 254.0 342.9	N° 12 2 5	9 20 20	D <sub>31</sub> 22 25 25	Mass 55 44 77	J 1.47 1.60 4.71	D <sub>31</sub> N/A 22 22	Mass N/A 43 74	J N/A 1.55 4.58
16FKT1000 20FKT1000 24FKT1000	292 292 292 292	356 406 508 610	235.0 292.1 381.0 406.4	209.6 254.0 342.9 371.5	N° 12 2 5 5 5	9 20 20 20	D <sub>31</sub> 22 25 25 25 25	Mass 55 44 77 102	J 1.47 1.60 4.71 8.08	D <sub>31</sub> N/A 22 22 22	Mass N/A 43 74 97	J N/A 1.55 4.58 7.38
16FKT1000 20FKT1000 24FKT1000 28FKT1000	292 292 292 292 292	356 406 508 610 711	235.0 292.1 381.0 406.4 508.0	209.6 254.0 342.9 371.5 469.9	N° 12 2 5 5 5 5 5 5	9 20 20 20 20 20	D <sub>31</sub> 22 25 25 25 25 25	Mass 55 44 77 102 134	1.47 1.60 4.71 8.08 14.73	D <sub>31</sub> N/A 22 22 22 22 22	Mass N/A 43 74 97 128	J N/A 1.55 4.58 7.38 14.23
16FKT1000 20FKT1000 24FKT1000 28FKT1000 32FKT1000	292 292 292 292 292 292	356 406 508 610 711 813	235.0 292.1 381.0 406.4 508.0 533.4	209.6 254.0 342.9 371.5 469.9 482.6	N° 12 2 5 5 5 5 6 6	9 20 20 20 20 20 20 20 20	D <sub>31</sub> 22 25 25 25 25 25 25 25	Mass 55 44 77 102 134 168	1.47 1.60 4.71 8.08 14.73 23.53	D <sub>31</sub> N/A 22 22 22 22 22 22	Mass N/A 43 74 97 128 159	N/A 1.55 4.58 7.38 14.23 22.60
16FKT1000 20FKT1000 24FKT1000 28FKT1000 32FKT1000 38FKT1200	292 292 292 292 292 292 292 346	356 406 508 610 711 813 965	235.0 292.1 381.0 406.4 508.0 533.4 685.8	209.6 254.0 342.9 371.5 469.9 482.6 635.0	N° 12 2 5 5 5 5 6 6 7	9 20 20 20 20 20 20 20 20	D <sub>31</sub> 22 25 25 25 25 25 25 25 25 25	Mass 55 44 77 102 134 168 250	1.47 1.60 4.71 8.08 14.73 23.53 51.10	D <sub>31</sub> N/A 22 22 22 22 22 22 22 22	Mass N/A 43 74 97 128 159 240	J N/A 1.55 4.58 7.38 14.23 22.60 49.38
16FKT1000 20FKT1000 24FKT1000 28FKT1000 32FKT1000 38FKT1200 42FKT1200	292 292 292 292 292 292 292 346 346	356 406 508 610 711 813 965 1067	235.0 292.1 381.0 406.4 508.0 533.4 685.8 787.4	209.6 254.0 342.9 371.5 469.9 482.6 635.0 736.6	N° 12 2 5 5 5 5 6 6 7 7 8 8	Size 9 20 20 20 20 20 20 20 20 20 20	D <sub>31</sub> 22 25 25 25 25 25 25 25 25 29	Mass 55 44 77 102 134 168 250 264	1.47 1.60 4.71 8.08 14.73 23.53 51.10 65.97	D <sub>31</sub> N/A 22 22 22 22 22 22 22 22 22 22	Mass N/A 43 74 97 128 159 240 249	N/A 1.55 4.58 7.38 14.23 22.60 49.38 63.57
16FKT1000 20FKT1000 24FKT1000 28FKT1000 32FKT1000 38FKT1200 42FKT1200 46FKT1200	292 292 292 292 292 292 292 346 346 346	356 406 508 610 711 813 965 1067	235.0 292.1 381.0 406.4 508.0 533.4 685.8 787.4 876.3	209.6 254.0 342.9 371.5 469.9 482.6 635.0 736.6 825.5	N° 12 2 5 5 5 5 5 6 6 7 7 8 8 7 7	Size 9 20 20 20 20 20 20 20 20 20 20 20	D <sub>34</sub> 22 25 25 25 25 25 25 25 25 25 25 25 25	Mass 55 44 77 102 134 168 250 264 330	1.47 1.60 4.71 8.08 14.73 23.53 51.10 65.97 99.23	D <sub>31</sub> N/A 22 22 22 22 22 22 22 22 22 22 29	Mass N/A 43 74 97 128 159 240 249	N/A 1.55 4.58 7.38 14.23 22.60 49.38 63.57 95.82
16FKT1000 20FKT1000 24FKT1000 28FKT1000 32FKT1000 38FKT1200 42FKT1200 46FKT1200 52FKT1200	292 292 292 292 292 292 292 346 346 346 351	356 406 508 610 711 813 965 1067 1168	235.0 292.1 381.0 406.4 508.0 533.4 685.8 787.4 876.3	209.6 254.0 342.9 371.5 469.9 482.6 635.0 736.6 825.5	N° 12 2 5 5 5 6 6 7 7 8 8 7 9 6 6	Size 9 20 20 20 20 20 20 20 20 20 27 20 27	D <sub>M</sub> 22 25 25 25 25 25 25 25 25 25 25 25 25	Mass 55 44 77 102 134 168 250 264 330 386	J 1.47 1.60 4.71 8.08 14.73 23.53 51.10 65.97 99.23 149.5	D <sub>M</sub> N/A 22 22 22 22 22 22 22 22 22 29 29	Mass N/A 43 74 97 128 159 240 249 317 371	J N/A 1.55 4.58 7.38 14.23 22.60 49.38 63.57 95.82 144.1
16FKT1000 20FKT1000 24FKT1000 28FKT1000 32FKT1000 38FKT1200 42FKT1200 46FKT1200 52FKT1200 51FKT1600	292 292 292 292 292 292 292 346 346 346 351	356 406 508 610 711 813 965 1067 1168 1321	235.0 292.1 381.0 406.4 508.0 533.4 685.8 787.4 876.3 1016.0	209.6 254.0 342.9 371.5 469.9 482.6 635.0 736.6 825.5 965.2	N° 12 2 5 5 5 6 6 7 7 6 6 6 6	Size 9 20 20 20 20 20 20 20 20 27 27	D <sub>M</sub> 22 25 25 25 25 25 25 25 25 25 25 25 25	Mass 55 44 77 102 134 168 250 264 330 386 403	1.47 1.60 4.71 8.08 14.73 23.53 51.10 65.97 99.23 149.5	D <sub>31</sub> N/A 22 22 22 22 22 22 22 22 29 29	Mass N/A 43 74 97 128 159 240 249 317 371 390	N/A 1.55 4.58 7.38 14.23 22.60 49.38 63.57 95.82 144.1 169.8
16FKT1000 20FKT1000 24FKT1000 32FKT1000 32FKT1000 38FKT1200 42FKT1200 46FKT1200 52FKT1200 50FKT1600	292 292 292 292 292 292 346 346 346 351 461	356 406 508 610 711 813 965 1067 1168 1321 1295	235.0 292.1 381.0 406.4 508.0 533.4 685.8 787.4 876.3 1016.0 1016.0 1168.4 1219.2	209.6 254.0 342.9 371.5 469.9 482.6 635.0 736.6 825.5 965.2 965.2	N° 12 2 5 5 5 5 6 6 7 7 8 8 7 7 6 6 6 6 24 8 8	Size 9 20 20 20 20 20 20 20 20 27 27 40	D <sub>M</sub> 22 25 25 25 25 25 25 25 25 26 27 29 32 32 32 44	Mass 55 44 77 102 134 168 250 264 330 386 403 743	J 1.47 1.60 4.71 8.08 14.73 23.53 51.10 65.97 99.23 149.5 174.5 370.9	D <sub>31</sub> N/A 22 22 22 22 22 22 22 22 29 29 29	Mass N/A 43 74 97 128 159 240 249 317 371 390 721	N/A 1.55 4.58 7.38 14.23 22.60 49.38 63.57 95.82 144.1 169.8 361.0

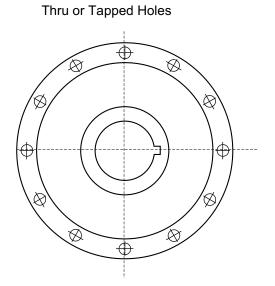
<sup>\*</sup> The data displayed in the catalog is current and subject to change without previous notice.

### FKT - Assembly components Technical and Dimensional data

### **Drums hubs - Narrow series**







	Drum hub part number								
SIZE	Single	element	Dual element						
SIZE	Thru holes	Tapped holes	Thru holes	Tapped holes					
11,5FKT500	216331	216332							
14FKT500	216340	216342	216341	216343					
16FKT600	216350	216352	216351	216353					
20FKT600	216360	216362	216361	216363					
24FKT650	216370	216372	216371	216373					
28FKT650	216380	216382	216381	216383					
33FKT650	216390	216392	216391	216393					
37FKT650	216400	216402	216401	216403					
42FKT650	216410	216412	216411	216413					

### NOTES:

1- Based upon minimum bores.

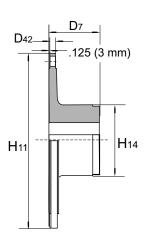
ENGLISH	inches	lb	lb-ft²	Dimer	sions in i	nches	lb	lb-ft²	Dime	nsions in i	nches
11,5FKT500	8.25	35	2	5.00	0.63	6.0	43	2	7.00	0.63	0.6
14FKT500	10.25	65	4	5.75	7.5	7.5	60	4	5.75	0.75	7.5
16FKT600	11.13	62	4	5.75	7.5	7.5	82	6	6.50	0.75	8.0
20FKT600	13.50	95	9	6.50	8.5	8.5	124	13	7.00	0.75	10.0
24FKT650	17.50	124	19	5.60	9.0	9.0	215	42	7.50	1.00	12.0
28FKT650	21.50	240	59	8.00	11.5	11.5	292	85	8.00	1.00	13.0
32FKT650	23.00	347	93	9.00	13.5	13.5	395	123	9.50	1.00	14.5
38FKT650	28.50	398	159	9.00	13.5	13.5	528	240	10.00	1.00	15.5
42FKT650	32.50	545	246	10.00	15.0	15.0	647	413	11.00	1.00	16.5
SIZE		Weight	1 Wk²	D <sub>7</sub>	D <sub>42</sub>	H <sub>14</sub>	Weight	1 Wk²	D <sub>7</sub>	D <sub>42</sub>	H <sub>14</sub>
SIZE	Н,		Fors	single elen	ingle elements			For dual elements			
		Mass	1 J	D <sub>7</sub>	D <sub>42</sub>	H <sub>14</sub>	Mass	1 J	D <sub>7</sub>	D <sub>42</sub>	H <sub>14</sub>
11,5FKT500	8.25	35	2	5.00	0.63	6.0	43	2	7.00	0.63	0.6
14FKT500	10.25	65	4	5.75	7.5	7.5	60	4	5.75	0.75	7.5
16FKT600	11.13	62	4	5.75	7.5	7.5	82	6	6.50	0.75	8.0
20FKT600	13.50	95	9	6.50	8.5	8.5	124	13	7.00	0.75	10.0
24FKT650	17.50	124	19	5.60	9.0	9.0	215	42	7.50	1.00	12.0
28FKT650	21.50	240	59	8.00	11.5	11.5	292	85	8.00	1.00	13.0
32FKT650	23.00	347	93	9.00	13.5	13.5	395	123	9.50	1.00	14.5
38FKT650	28.50	398	159	9.00	13.5	13.5	528	240	10.00	1.00	15.5
42FKT650	32.50	545	246	10.00	15.0	15.0	647	413	11.00	1.00	16.5
SI	mm	Kg	Kg.m²	Dimens	ions i mili	imeters	Kg	Kg.m²	Dimens	ions in mi	limeters

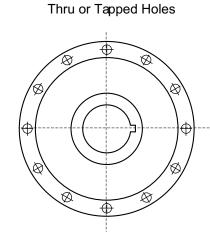
<sup>\*</sup> The data displayed in the catalog is current and subject to change without previous notice.



### FKT - Assembly components Technical and Dimensional data

### **Drums hubs - Wide series**





		Hub part	ub part number				
SIZE	Single	element	Dual element				
SIZE	Thru holes	Tapped holes	Thru holes	Tapped holes			
14FKT1000	216420						
16FKT1000	216430	216432	216431	216433			
20FKT1000	216440	216442	216441	216443			
24FKT1000	216450	216452	216451	216453			
28FKT1000	216460	216462	216461	216463			
33FKT1000	216470	216472	216471	216473			
38FKT1200	216480	216482	216481	216483			
42FKT1200	216490	216492	216491	216493			
46FKT1200	216500	216502	216501	216503			
52FKT1200	216510	216512	216511	216513			
51FKT1600	216520		216521				
60FKT1600	216530		216531				
66FKT1600			216541				

### NOTES:

1- Based upon minimum bores.

ENGLISH	incl	hes	lb	lb-ft²	inch	nes	lb	lb-ft²	inc	hes
14FKT1000	0.75	10.25	70	5	7.00	7.50				
16FKT1000	0.75	13.00	97	9	5.50	9.50	199	19	10.00	9.50
20FKT1000	0.75	16.50	150	21	7.00	10.00	203	32	9.50	11.00
24FKT1000	1.00	17.50	215	44	7.50	12.00	271	50	9.50	12.75
28FKT1000	1.00	21.50	297	82	8.00	13.00	370	99	10.00	14.00
32FKT1000	1.00	22.50	407	127	9.50	14.50	574	185	12.00	16.50
38FKT1200	1.00	28.50	521	236	10.00	15.50	806	368	13.00	18.50
42FKT1200	1.00	32.50	677	378	11.00	16.50	1233	653	17.00	20.00
46FKT1200	1.25	36.50	813	577	11.00	17.00	1316	856	17.00	20.00
52FKT1200	1.25	42.00	1125	1000	12.50	18.50	1803	1514	17.00	23.00
51FKT1600	1.25	42.00	1475	1150	15.00	20.00	2303	1993	20.00	25.00
60FKT1600	1.75	49.00	2526	3034	16.00	26.00	4143	4967	24.00	30.00
66FKT1600	2.00	51.50	4940	6760	20.00	34.00	6450	9140	30.00	34.00
SIZE	D <sub>42</sub>	H,,	Weight	1 Wk <sup>2</sup>	D <sub>7</sub>	H <sub>14</sub>	Weight	1 Wk²	D <sub>7</sub>	H <sub>14</sub>
OILL	42	' '11	- 1/2 - 1/2		element		No.	For dual		
14FKT1000	19	260	Mass 32	1) J 0.21	D <sub>7</sub> 178	H <sub>14</sub>	Mass	1) J	D <sub>7</sub>	H <sub>14</sub>
16FKT1000	19	330	44	0.38	140	241	90	0.80	254	241
20FKT1000	19	419	68	0.88	178	254	92	1.34	241	279
24FKT1000	25	445	98	1.85	191	305	123	2.10	254	324
28FKT1000	25	546	135	3.45	203	330	168	4.16	305	356
32FKT1000	25	572	185	5.34	241	368	260	7.78	330	419
38FKT1200	25	724	236	9.93	254	394	366	15.49	432	470
42FKT1200	25	826	307	15.91	279	419	559	27.49	432	508
46FKT1200	32	927	369	24.29	279	432	597	36.03	432	508
52FKT1200	32	1067	510	42.10	318	470	818	63.73	432	584
51FKT1600	32	1067	669	48.41	381	508	1044	83.90	508	635
60FKT1600	44	1245	1145	127.7	406	660	1879	209.1	610	762
66FKT1600	51	1308	2241	284.5	508	864	2925	384.7	762	864
SI	Milim	eters	Kg	Kg.m²	Milim	eters	Kg	Kg.m²	Milim	eters

<sup>\*</sup> The data displayed in the catalog is current and subject to change without previous notice.